





Genuine OEM Circuit Protection Products

Circuit Protection Today

An overview of today's fuse market . . .

- New vehicles contain 90 to 150 fuses throughout the vehicle in 3 to 4 different fuse blocks. For example, the BMW 750il uses 148 fuses.
- High amperage products MAXI, MEGA, MIDI, PAL and JCASE fuses make up 1 out of every 5 fuses in new vehicles.
- The past decade has produced more automotive circuit protection devices than the entire history of the industry.
- Fuse and circuit breaker applications have grown by 400% in the past 10 years.
- Glass fuses have not been used as a primary original equipment circuit protection device since 1981. Unit movement has been steadily declining, although glass fuses are used in many accessory applications.

What is Driving the Circuit Protection Market?

The Circuit Protection market is experiencing accelerated growth caused by a combination of powerful forces driving the market. There has never been a better time to invest in the distribution of the Circuit Protection category.

- One Wire One Fuse Protection Trend: Auto manufacturers are moving towards protecting every wire in the vehicle.
- More Power Consumption: Vehicles are consuming power at higher amperages than ever before, and manufacturers are now protecting high amp applications, such as the alternator, with MEGA, MIDI, PAL, JCASE and MAXI fuses.
- Space & Weight Efficiency: As vehicle designs get more complex, fuses must get smaller so more fuses can fit in the same amount of space.
- Greater Diversity of Fuses: Vehicles contain more fuses than ever before, so Aftermarket Customers and Installers are requiring a greater variety of circuit protection devices in their displays, assortments and merchandisers.
- More On-Board Electronics: Auto manufacturers and Aftermarket suppliers are offering a broader range of on-board components like cellular phones, CD players, Bluetooth, navigation, alarm systems and remote starters which require circuit protection for installation and replacement.

The Future of Circuit Protection

Littelfuse's new product development process is based on practical innovations designed around the needs of the customer. The circuit protection products of the future will offer greater features to protect increasingly complex electrical systems, meet the booming demand for on-board electronics and make the Circuit Protection category a continuously stronger part of the Automotive Aftermarket.

Here is a glimpse of Littelfuse's vision of circuit protection for tomorrow . . .

- Fuse count per vehicle to grow each year.
- Increased need for higher amp protection with JCASE and bolton devices like MEGA and MIDI fuses.
- Greater need for a broader range of fuse blocks and fuseholders, testers and pullers, fuse kits and assortments and creative merchandising systems.

Littelfuse partners with every major automotive and heavy-duty OEM. That is why more than 95% of domestic and 70% of foreign new vehicles contain Littelfuse fuses. (Your Customers and Installers will have a Littelfuse fuse in their hand when they need a source to replace a fuse.) Littelfuse has introduced every new fuse in the industry for the past three decades, starting with the ATO blade fuse. Littelfuse holds more than 130 patents on circuit protection devices, more than all the other fuse manufacturers in the world combined. Other fuse manufacturers are licensed by Littelfuse to utilize its product designs and trademarks.

- New Market Niches: The increased demand in circuit protection is offering current channels of distribution new marketing opportunities in the Fast Lube, Warehouse Club and Electrical Accessories Installer channels or any outlet stocking electrical replacement parts.
- **Longer Vehicle Life:** The life expectancy of cars is increasing to 20+ years. This results in more miles driven and wiring that is aging, leading to more blown fuses that need to be replaced.
- Easier Access to Fuse Blocks: Auto manufacturers have moved fuse blocks into the passenger compartments, e.g. glove box, dashboard and trunk, making it easier for DIY replacement. Fuseblocks are also better marked for easier identification of the proper circuit.
- Infotainment: The increasing use of video and other new electronics in vehicles have challenged designers to protect even more sensitive automotive electronics. New technologies in circuit protection and fuse box design eliminate transient surges that can damage vehicle equipment.

- Greater need for more technical training materials, point of sale education support and more reliable application data.
- More compact fuses such as MINI, Micro and electronic surface mount fuses.
- Smart circuit protection the vehicle will tell you what fuse needs to be replaced and its location.
- Special circuit protection products designed for electric and alternative fuel vehicles.
- Modular electrical systems that require modular fuseblocks in locations throughout the vehicle like the quarter panels, fender wells, door panels, etc.



A History of Littelfuse Automotive Firsts

For more than 75 years, Littelfuse has been the Circuit Protection manufacturer to achieve the automotive industry's most significant accomplishments, beginning in 1927 by inventing electronic circuit protection technology with the first small fast-acting protective fuse.

- **1930** Automotive fuse introduced by Littelfuse.
- **1950** Littelfuse develops design of industry's first centralized under dash fuseblock.
- **1976** ATO[®] blade fuse revolutionizes automotive circuit protection.
- **1978** Introduced Value Pak Emergency Fuse Kits offering 8–10 fuses with fuse puller.
- **1983** Littelfuse begins battle with fuse counterfeiters and helps establish a Federal exclusion order prohibiting the importation of look-alike fuses into the United States.
- **1986** U.S. Auto Industry selects the MAXI fuse to replace the commonly used high amp fusible wire and fusible links in under-the-hood electrical harnesses.
- **1987** Littelfuse expands high amp coverage with reliable new line of PAL Auto Links for complete Japanese coverage.
- **1988** Littelfuse develops the ATO® style diode assembly to control surge voltages caused by electromagnetic components.
- **1991** High amp protection MEGA® fuse introduced as the first OEM and Aftermarket fuse rated up to 250 amps.
- **1993** The MINI[®] diode is introduced to perform omni-directional blocking of current flow in automotive applications.
- **1993** The ATO® resistor assembly is released to adjust and suppress excess voltage in sensitive automotive circuits.
- **1993** Littelfuse becomes the first circuit protection manufacturer to receive ISO 9000 certification.
- **1994** Littelfuse partners with Chrysler and BMW to design and patent the MIDI[®] fuse for specific applications.
- **1994** MIDI[®] compact bolt-down automotive fuse introduced for European high amp applications.
- **1995** The MINI[®] resistor joins the Littelfuse line of Automotive products.
- **1995** Littelfuse introduced Circuit Alert a blown fuse indicating device for ATO[®] fuses.

- **1995** Add-A-Circuit fuseholder introduced as new way to add an additional circuit without cutting or splicing.
- **1996** Littelfuse became first circuit protection manufacturer to receive QS 9000 certification.
- **1997** JCASE introduced as compact version of MAXI Fuse for domestic autos beginning in 1998.
- **1997** Littelfuse celebrates 70 years of quality circuit protection innovation.
- **1999** Littelfuse acquires Harris Suppression and its overvoltage technology to compliment it's overcurrent product lines.
- **2001** The patented CablePro[®] is introduced to replace fuse links in high-current, battery direct applications such as starters or alternators.
- **2002** Littelfuse acquires Semitron Industries, LTD and becomes the only company in the world that can supply all the major circuit protection technologies.
- 2004 Purchases majority ownership of Heinrich Industries AG, including WICKMANN, Pudenz and Efen, to expand European market for automotive and electronic circuit protection
- **2006** Acquires SMARTGLOW[®] fuse, the first indicated automotive blade type fuse.
- **2010** Opens the High Power Lab, located in Champaign, Illinois, providing customers with product design and specialized testing services.
- **2010** Acquires the Cole Hersee Company, a supplier of switches and control devices to the commercial vehicle market.
- **2012** Acquires ACCEL AB, located in Vänersborg, Sweden, a leading supplier and manufacturer of advanced electromechanical products and components, primarily for the automotive industry.
- 2012 Acquires Terra Power Systems, LLC, a Bellingham, WA based manufacturer of electrical distribution products for heavy-duty vehicle applications.

THE INDUSTRY LEADER IN CIRCUIT PROTECTION **SINCE 1927**

ittelfuse 🚧 Littelfuse 🚧 Littelfuse



1

2

3

4

5

6

7

FUSEOLOGY4-5
ATO [®] FUSES6
Developed by Littelfuse for the automotive industry, the ATO® fuse has become the original equipment circuit protection standard for foreign and domestic automobiles and trucks.

TABLE OF CONTENTS

Its miniature design meets the need for more circuits to be protected while utilizing less space, and its ability to cope with high temperatures in adverse environments makes the MINI® Fuse the recommended choice for protection.

LOW PROFILE MINI® FUSES 10

The Low Profile MINI[®] fuse has similar performance characteristics as the standard MINI® fuse.

MICR02[™] / MICR03[™] FUSES...... 12

Its sub-miniature design meets the need for more circuits to be protected while utilizing less space and its ability to cope with high temperatures in adverse environments makes the MICRO2[™] and MICRO3[™] Fuse the recommended choice for protection.

MAXI FUSES14

The MAXI fuse uses "Diffusion Pill Technology" to provide predictable time delay characteristic and low heat dissipation.

JCASE® FUSES 14

The JCASE® is a cartridge style fuse with female terminal design. JCASE[®] provides both increased time delay and low voltage drop to protect high current circuits. JCASE® has the ability to handle inrush currents. The JCASE® was designed and patented by Littelfuse.

LOW PROFILE JCASE® FUSES...... 16

The Low Profile JCASE® fuse has similar performance characteristics as the standard JCASE® fuse. The lower overall height reduction allows for more space and weight savings and also allows for a shorter male blade terminal, saving additional weight and material savings in fuse box designs.

©2014 Littelfuse Automotive Aftermarket Circuit Protection

0	
0	

MCASE™ FUSES 17

It has a miniaturized footprint for optimal usage of space. It is a time delayed fuse and can handle inrush currents. MCASE™ is designed and patented by Littelfuse.

9

PAL AUTOLINK FUSES 20

Commonly found on many Japanese and Domestic built vehicles in current ratings up to 140 amperes. Available with female connector, male connector, bent connector and locking female connector. Color coded to indicate amp rating.

10

12

1981. Glass fuses are also used for auto accessory applications.

Littelfuse Flashers meet D.O.T., S.A.E. and all applicable state and federal requirements.

Type I – Automatic Reset

Cycles or continuously resets until the fault is corrected. Type I circuit breakers are typically used to protect circuits which occasionally experience momentary overloads such as wiper motor and headlamp circuits where a self resetting device is preferred.

Type II – Modified Reset

Non-cycling, remains in open position while there is power to the circuit. Resets when ignition is turned off. Type II circuit breakers are typically used in applications where fuse replacement is objectionable, such as power window, seat and sunroof circuits.

Type III - Manual Reset

Manually resettable circuit breakers remain in the open position until a button, lever or other external reset device is manually depressed. Type III circuit breakers are typically used in applications where a manual reset is desired for safe diagnosis of a circuit fault.

13

The MEGA® Fuse is designed for high current circuit protection up to 500A with "Diffusion Pill Technology." The MEGA® Fuse also provides time delay characteristics. Designed and patented by Littelfuse, the MEGA® Fuse is ideal for battery and alternator protection application and other heavy gauge cables requiring ultra-high current protection.



MIDI® BOLT ON FUSES 31

This MIDI® style fuse offers a bolt-on space saving fuse for high current wiring protection and provides time delay characteristics with "Diffusion Pill Technology". The MIDI® was designed and patented by Littelfuse.

15	ZCASE FUSE	2
6	FUSE BLOCKS 32	3
7	POWER FEED 33	4
8	FUSE HOLDERS	5
9	SWITCHES	6
20	PULLERS / TESTERS 37	7
21	CNL/CNN FUSES	8
22	RETAIL COMMERCIAL ASSORTMENT PACKS	9 10
	CADDYS	11
	SUPER VALUE PACKS	12
	MODULAR RACK SYSTEMS 42 EMERGENCY KITS	13
	PLANOGRAM 44	14
	REFERENCE	15
	PACKAGING / PART NUMBERING45 SYSTEM AND MARKETING NUMBERS46	16
	FUSE SELECTION CHART 47	47
	CROSS REFERNCE GUIDE 49	17

18

20

21

22



FUSEOLOGY

Understanding how circuit protection works is a key to diagnosing automotive electrical problems. When a fuse blows, that means the fuse is doing its job — sending you a message that something needs to be fixed.

WHAT IS THE PURPOSE OF A FUSE?

A fuse is a safety valve. It is designed to stop current from exceeding the rating of the wires or components. Without fuses, excessive current could cause damage to electrical systems, and even result in fires.

In general, a fuse has a simple construction. The key component is the "element" — a short piece of metal wire or strap.

WHAT CAUSES A FUSE TO BLOW?

The element is designed to melt at a specific temperature, to protect wires and equipment from overcurrents. An overcurrent is any current that exceeds the amperage rating or wiring capacity of equipment or devices under normal conditions of use.



If an overcurrent causes the current in a circuit to rise

above a specific level — often the circuit's rating — the heat produced will melt the fuse's element, causing the fuse to "blow." This opens the circuit and immediately stops the flow of current. Fuses are designed to blow at temperatures far below those that would cause damage or hazards.

Once a fuse is blown, it can be replaced to allow the current to flow again. But **simply replacing a fuse may not be the solution to the problem**. In fact, there is a chance the fuse will just blow again, because the fuse is signaling a problem in the system. Understanding the factors that cause a fuse to blow will help you diagnose automotive electrical problems.

There are two types of overcurrents that can cause a fuse to blow: overloads and short circuits.

Overload

What: The current exceeds the amperage at which the wires or equipment are rated.

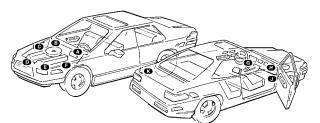
Why: Too many devices are connected to one circuit, or a device malfunctions and draws higher than its normal operating current. Sustained overloads cause overheating

of circuit components and the fuse blows.

Short Circuit

What: The current is out of its normal path.

Why: A malfunction creates an unintended path for electricity to flow from the battery or alternator to ground. This can be caused by the touching of any positive wire to a ground wire, e.g. due to frayed wire insulation, or tools laid across the positive and ground wires of a circuit. The uncontrolled current to ground then surpasses the normal resistance of the wire contained in the circuit, forcing higher and higher current to the point of the generating heat which blows the fuse.



Bold letter after fuse part number indicates fuse block location.

Α	Left fire wall	G	1
В	Right fire wall	Н	I
С	Right fender	J	I
D	Right front	Κ	ł
Е	Left front	IL	I
F	Left fender		(

 G Behind/under dash left
 H Behind/in glove box
 J Behind/under dash right
 K Rear compartment
 IL In-line with device protected (locations may vary from car to car, see your dealer.)

FINDING A FUSE

To be able to address fuse issues, you first must be able to locate the appropriate fuse within the vehicle. In today's vehicles, each individual wire is protected by a circuit protection device.

Fuses are contained in fuse blocks located at various points throughout the vehicle. The diagram above illustrates typical fuse block locations. For further help finding a fuse, use the *Littelfuse Automotive Fuse Guide*, which lists a letter corresponding to the fuse location for every fuse application listed.

SELECTING THE RIGHT FUSE

Once you have found the fuse that has blown, and solved the problem in the vehicle, you must replace the blown fuse with an appropriate device.

When selecting the right fuse for replacement, you should consider the following:

Physical Type

The replacement fuse must be of the same physical type as the blown fuse being replaced. It must be of the same style and have the same dimensions so that it can fit properly in the fuse block or fuseholder. Check your owner's manual to determine the appropriate fuse type.

Installation Tip: Littelfuse holds patents for the designs on most automotive fuses. It is important to remember that the physical type of the fuse is important, but it is not the only factor affecting the fuse's function. Although some fuses appear to be the same type and dimension as Littelfuse fuses, they do not necessarily have the same performance characteristics.

Look for the Littelfuse OEM Label

To guarantee the same level of quality in circuit protection that the major automotive manufacturers of North America require for their original equipment fuses, look for the OEM seal on Littelfuse aftermarket products. Only Littelfuse products can guarantee this level of quality.



Beware of Counterfeit Fuses

At first glance, it's hard to tell the difference between a genuine Littelfuse blade fuse and a counterfeit. The counterfeit may have the same physical dimensions, but using it can be dangerous because it fails to perform to the stringent performance and safety specifications developed by Littelfuse and the OEMs.

In many cases, the elements in counterfeit fuses do not correspond with the amperage specification stamped on the fuse. This will prevent the elements from opening at the rated or correct amperage, which could result in an auto fire causing serious damage to the vehicle, its contents and its passengers.

Responding to this growing problem, the United States International Trade Commission and then President Ronald Reagan issued and approved an exclusion order in 1983 prohibiting the importation of the look-alike blade fuses into the United States. This order was initiated because many of these fuses were proven to be totally unsafe. The photos shown here indicate why counterfeit fuses are potentially unsafe and present a fire risk.



To guarantee quality and safety, look for the Littelfuse name on fuses and fuse packaging.

Current Rating — Amperage

The current rating, marked on every fuse, is the maximum current in amperes that the fuse can continuously carry under specified conditions.



Tip: When selecting a fuse, make sure the current rating of the fuse is the same amperage as the circuit. You can obtain the current rating of a circuit by looking in the owner's manual of the vehicle; checking to see if it is written on the fuse block; or consulting the Littlefuse Fuse Guide.

Overfusing and Underfusing

Overfusing is when the fuse has a current rating higher than the rating of the circuit. In this case, the fuse will not be able to protect the circuit properly because the circuit could reach overcurrent levels, causing damage and safety hazards, before the fuse would blow.

Underfusing is when the fuse is rated at a current too far below the rating of the circuit. In this case the fuse will blow, even though the circuit is functioning normally without an overcurrent. Underfusing almost guarantees that a fuse will blow repeatedly. This is referred to as a nuisance blow.

Voltage Rating

The voltage rating, marked on every fuse, indicates the maximum voltage at which the fuse is designed to operate safely if an overcurrent occurs.

Tip: The fuse voltage rating must equal to or exceed this circuit voltage where the fuse is installed. This is not a problem in fuse selection because automotive fuse applications are typically around 12 volts, while the voltage rating of the majority of Littelfuse automotive fuses — including ATO Fuse, MINI Fuse, MAXI Fuse and MEGA Fuse — is 32 volts.

ADDING A CIRCUIT



Always use a circuit protection device with a fuseholder or fuse block whenever adding additional circuits to ensure optimal safety. The fastest, easiest option for installers who need to add a circuit for applications such as electronic components, is Littlefuse's Add-A-Circuit Fuseholder. Add-A-Circuit, available in ATO® and MINI® blade fuse versions, is designed to facilitate installation of fuses for accessories of 10 amps or less. The Add-A-Circuit adapts the fuse block to the installer's needs, quickly turning one slot in the fuse block into two, providing a safe, economical alternative to splicing or fusetaps.

Caution: Fusetaps are not a recommended alternative for adding circuits because they can overstress the terminals in the fuse block. This situation can create a loose fitting fuse, which in turn produces excessive heat, which can cause nuisance blows, even melting of the fuse and fuse block and possibly an expensive repair in the future. When a fusetap is used, in many cases there is no fuse protecting the new circuit, a condition which can also present a hazard.

Another alternative to adding a circuit is the Littelfuse Battery Power Feed. This device attaches directly to the battery terminal, allowing the addition of up to three circuits. Then use an in-line fuseholder to protect the circuit properly.







ATO[®] (Autofuse[®]) Blade Fuse

Developed by Littelfuse for the automotive industry, the ATO® fuse has become the original equipment circuit protection standard for foreign and domestic automobiles and trucks. Readily identifiable and easily replaced, this fuse can be specified for a variety of low voltage electronic applications.



ATO® (Autofuse®) Blade Fuse

It is currently found on most cars, trucks, buses and off the road vehicles worldwide. Features Littelfuse designed industry standard color coding to indicate amp rating.

Voltage Rating Characteristics: 32V AC/DC Fast-Acting Approvals: UL listed, CSA certified 3-30A, SAE J1284.





ATO® Smart Glow Blade Fuse

Smart Glow fuses are innovative automotive style fuses that feature an indicator light that glows when the fuse is blown, saving time to troubleshoot an open circuit.

Voltage Rating Characteristics: 14 VDC Voltage Rating: 12 VDC Operating Temperature Range: -40°C to +105°C Terminals: Tin plated Zinc alloy



ATO® FUSE TABLE

Statistics in succession.	100
Smort	- 長山
SEPUSE 1	
100 100	
Strengthere Aller	A
and the second second	26
100	
	87
and the start of	87



PRO•TEK Professional	Pak	(Plus	Pack)
----------------------	-----	-------	-------

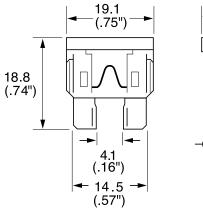


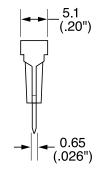
	⊢â	BOXED		CARDED		CA	RDED		CARDED		
COLOR CODE	CURRENT Rating (A)	MATERIAL #	CATALOG #	MATERIAL #	CATALOG #	NEW PACKAGING MATERIAL #	MATERIAL #	NEW PACKAGING MATERIAL #	MATERIAL #	CATALOG #	NEW PACKAGING MATERIAL #
Black	1A	0AT0001.V	AT01	0AT0001.VP	AT01BP	0AT0001.VPA	0AT0001.ZXPR0	0AT0001.ZXPR0A			
Gray	2A	0AT0002.V	AT02	0AT0002.VP	AT02BP	0AT0002.VPA	0AT0002.ZXPR0	0AT0002.ZXPR0A			
Violet	3A	0AT0003.V	AT03	0AT0003.VP	AT03BP	0AT0003.VPA	0AT0003.ZXPR0	0AT0003.ZXPR0A	OAT0003.VPGL0	10-0003	0AT0003.VPGL0A
Pink	4A	0AT0004.V	AT04	0AT0004.VP	AT04BP	0AT0004.VPA	0AT0004.ZXPR0	0AT0004.ZXPR0A			
Tan	5A	0AT0005.V	AT05	0AT0005.VP	AT05BP	0AT0005.VPA	0AT0005.ZXPR0	0AT0005.ZXPR0A	OAT0005.VPGL0	10-1000	0AT0005.VPGL0A
Brown	7.5A	0AT007.5V	AT07.5	0AT007.5VP	AT07.5BP	0AT007.5VPA	0AT007.5ZXPR0	0AT007.5ZXPR0A	OAT007.5VPGL0	10-0007	0AT007.5VPGLOA
Red	10A	0AT0010.V	AT010	0AT0010.VP	AT010BP	0AT0010.VPA	0AT0010.ZXPR0	0AT0010.ZXPR0A	OAT0010.VPGL0	10-1001	0AT0010.VPGL0A
Blue	15A	0AT0015.V	AT015	0AT0015.VP	AT015BP	0AT0015.VPA	0AT0015.ZXPR0	0AT0015.ZXPR0A	OAT0015.VPGL0	10-1002	0AT0015.VPGLOA
Yellow	20A	0AT0020.V	AT020	0AT0020.VP	AT020BP	0AT0020.VPA	0AT0020.ZXPR0	0AT0020.ZXPR0A	OAT0020.VPGL0	10-1003	0AT0020.VPGL0A
Clear	25A	0AT0025.V	AT025	0AT0025.VP	AT025BP	0AT0025.VPA	0AT0025.ZXPR0	0AT0025.ZXPR0A	OAT0025.VPGL0	10-1004	0AT0025.VPGLOA
Green	30A	0AT0030.V	AT030	0AT0030.VP	AT030BP	0AT0030.VPA	0AT0030.ZXPR0	0AT0030.ZXPR0A	OAT0030.VPGL0	10-1005	0AT0030.VPGLOA
Orange	40A	0AT0040.V	AT040	0AT0040.VP	AT040BP	0AT0040.VPA					



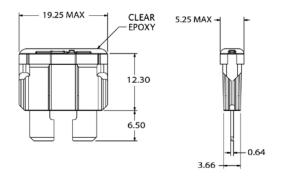
1

DIMENSIONS ATO®

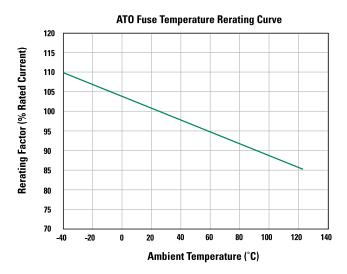




DIMENSIONS SMART GLOW ATO®



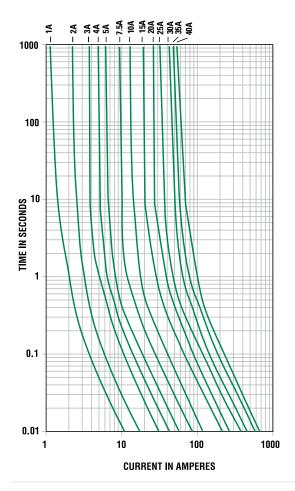
TEMPERATURE RERATING CURVE



TIME-CURRENT CHARACTERISTICS

% of Rating	Opening Time	Opening Time Min / Max (s)
100	35-40	360,000 s / -
110	1-30	360,000 s / -
135	1-2 3-40	350ms /600 s 0.750 s / 600 s
200	1-2 3-40	100 ms/5.0 s 0.150 s / 5.0 s
350	1-2 3-40	20 ms / 500 ms 80 ms / 500 ms
600	1-30 35-40	–/ 100 ms –/ 150 ms

CHARACTERISTIC CURVES



TIME-CURRENT





MINI® Blade Fuse

The MINI[®] Fuse is quickly becoming the new standard for vehicle circuit protection. Its miniature design meets the need for more circuits to be protected while utilizing less space, and its ability to cope with high temperatures in adverse environments makes the MINI[®] Fuse the recommended choice for protection.



MINI® Blade Fuse

The MINI[®] Fuse is quickly becoming the new standard for vehicle circuit protection. Its miniature design meets the need for more circuits to be protected while utilizing less space, and its ability to cope with high temperatures in adverse environments makes the MINI[®] Fuse the recommended choice for protection.

Voltage Rating Characteristics: 32V AC/DC Fast-Acting Approvals: UL listed, SAE J2077.



MINI® Smart Glow Blade Fuse

Smart Glow fuses are innovative automotive style fuses that feature an indicator light that glows when the fuse is blown, saving time to troubleshoot an open circuit.

Interrupting Rating: 1000A @ 14 VDC Voltage Rating: 12 VDC Operating Temperature Range: -40°C to +125°C Terminals: Silver plated Zinc alloy



MINI® FUSE TABLE

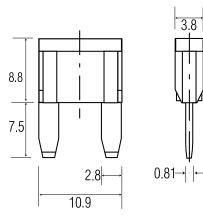
PRO•TEK Professional Pak (Plus Pack)



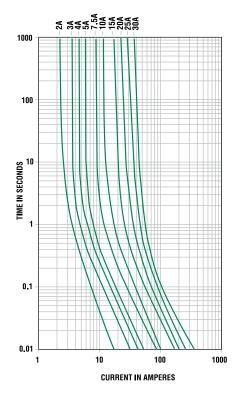
	⊢₹	BOXE	BOXED		CARDED		CAI	RDED		CARDED	
COLOR CODE	CURRENT Rating (A)	MATERIAL #	CATALOG #	MATERIAL #	CATALOG #	NEW PACKAGING MATERIAL #	MATERIAL #	NEW PACKAGING MATERIAL #	MATERIAL #	CATALOG #	NEW PACKAGING MATERIAL #
Gray	2A	0MIN002.V	MIN2	0MIN002.VP	MIN2BP	0MIN002.VPA	0MIN002.ZXPR0	0MIN002.ZXPROA			
Violet	3A	0MIN003.V	MIN3	0MIN003.VP	MIN3BP	0MIN003.VPA	0MIN003.ZXPR0	0MIN003.ZXPROA	OMIN003.VPGL0	11-0003	OMIN003.VPGLOA
Pink	4A	0MIN004.V	MIN4	0MIN004.VP	MIN4BP	0MIN004.VPA	0MIN004.ZXPR0	0MIN004.ZXPROA			
Tan	5A	0MIN005.V	MIN5	0MIN005.VP	MIN5BP	0MIN005.VPA	0MIN005.ZXPR0	0MIN005.ZXPROA	OMIN005.VPGL0	11-1000	OMIN005.VPGLOA
Brown	7.5A	0MIN07.5V	MIN7.5	0MIN07.5VP	MIN7.5BP	0MIN07.5VPA	0MIN07.5ZXPR0	0MIN07.5ZXPROA	OMIN07.5VPGL0	11-0007	OMIN07.5VPGLOA
Red	10A	0MIN010.V	MIN10	0MIN010.VP	MIN10BP	0MIN010.VPA	0MIN010.ZXPR0	0MIN010.ZXPROA	OMIN010.VPGL0	11-1001	OMIN010.VPGLOA
Blue	15A	0MIN015.V	MIN15	0MIN015.VP	MIN15BP	0MIN015.VPA	0MIN015.ZXPR0	0MIN015.ZXPROA	OMIN015.VPGL0	11-1002	OMIN015.VPGLOA
Yellow	20A	0MIN020.V	MIN20	0MIN020.VP	MIN20BP	0MIN020.VPA	0MIN020.ZXPR0	0MIN020.ZXPROA	OMIN020.VPGL0	11-1003	OMIN020.VPGLOA
Clear	25A	0MIN025.V	MIN25	0MIN025.VP	MIN25BP	0MIN025.VPA	0MIN025.ZXPR0	0MIN025.ZXPROA	OMIN025.VPGL0	11-1004	OMIN025.VPGLOA
Green	30A	0MIN030.V	MIN30	0MIN030.VP	MIN30BP	0MIN030.VPA	0MIN030.ZXPR0	0MIN030.ZXPROA	OMIN030.VPGL0	11-1005	OMIN030.VPGLOA
Black Diode	1A					2400113XPA					



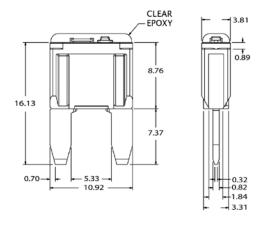
DIMENSIONS MINI®



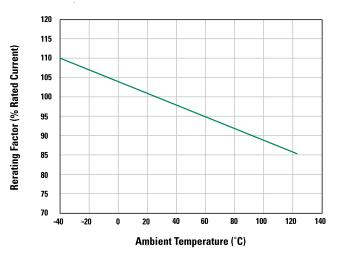
TIME-CURRENT CHARACTERISTIC CURVES



DIMENSIONS SMART GLOW MINI®



TEMPERATURE RERATING CURVE



TIME-CURRENT CHARACTERISTICS

% of Rating	Opening Time Min / Max (s)
110	360,000 s / -
135	0.75 s / 600 s
200	0.15 s / 5 s
350	0.080 s / 0.250 s
600	0.030 s / 0.100 s



MINI® Diode Fuse

Operating Temperature Range: -40°C to +85°C Power Rating: 1/4 W Max Housing Material: Thermoplastic Terminal Material: C.R.S. (Ni/Zn Plated) Terminal Retention: 25 N 2





Low Profile MINI[®] Blade Fuse

The Low Profile MINI® fuse has similar performance characteristics as the standard MINI® fuse. The lower overall height allows for space and weight savings.



Low Profile MINI[®] Blade Fuse

The Low Profile MINI® fuse is designed to mate with tuning-fork terminals, which provides additional weight and material savings in fuse box designs by eliminating the need for female box terminals.

Voltage Rating: 58 VDC Interrupting Rating: 1000A @ 58 VDC Operating Temperature Range: -40°C to +125°C Terminals: either Ag or Sn plated zinc Housing Materials: Nylon composite



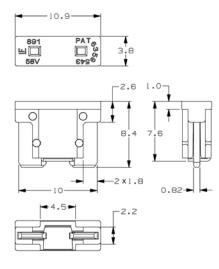
LOW PROFILE MINI® FUSE TABLE

PRO•TEK Professional Pak (Plus Pack)

COLOR	A)	BOXED		S BOXED CARDED				CARDED
CODE	CURRENT RATING (A)	MATERIAL #	CATALOG #	MATERIAL #	CATALOG #	NEW PACKAGING MATERIAL #	MATERIAL #	
Gray	2A	LMIN002.V	LMIN2					
Tan	5A	LMIN005.V	LMIN5	LMIN005.VP	LMIN005BP	LMIN005.VPA	LMIN005.ZXPR0A	
Brown	7.5A	LMIN07.5V	LMIN7.5					
Red	10A	LMIN010.V	LMIN10	LMIN010.VP	LMIN010BP	LMIN010.VPA	LMIN010.ZXPR0A	
Blue	15A	LMIN015.V	LMIN15	LMIN015.VP	LMIN015BP	LMIN015.VPA	LMIN015.ZXPR0A	
Yellow	20A	LMIN020.V	LMIN20	LMIN020.VP	LMIN020BP	LMIN020.VPA	LMIN020.ZXPR0A	
Clear	25A	LMIN025.V	LMIN25	LMIN025.VP	LMIN025BP	LMIN025.VPA	LMIN025.ZXPROA	
Green	30A	LMIN030.V	LMIN30	LMIN030.VP	LMIN030BP	LMIN030.VPA	LMIN030.ZXPR0A	

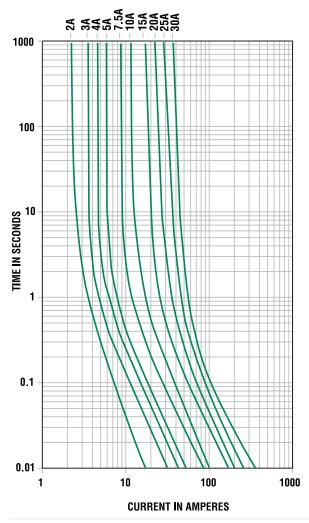


DIMENSIONS



Rerating Factor (% Rated Current)

TIME-CURRENT CHARACTERISTIC CURVES



TIME-CURRENT CHARACTERISTICS

-20

Ambient Temperature (°C)

 -40

TEMPERATURE RERATING CURVE

% of Rating	Opening Time Min / Max (s)
110	360,000 s / -
135	0.750 s / 120 s
200	0.150 s / 5 s
350	0.080 s / 0.250 s
600	0.030 s / 0.100 s





MICRO2TM Blade Fuse

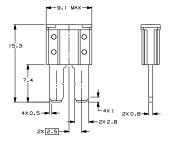
The MICRO2[™] Fuse is the new standard for vehicle circuit protection.

MICRO2[™] Blade Fuse

Its sub-miniature design meets the need for more circuits to be protected while utilizing less space and its ability to cope with high temperatures in adverse environments makes the MICRO2[™] Fuse the recommended choice for protection.

Voltage Rating: 32 VDC Interrupting Ratings: 1000A @ 32 VDC Operating Temperature Range: -40°C to +125°C

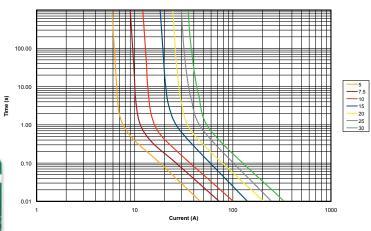
DIMENSIONS



TIME-CURRENT CHARACTERISTICS

% of Rating	Opening Time Min / Max (s)
110	100 h / –
135	0.75 s / 120 s
160	0.30 s / 50 s
200	0.150 s / 5 s
350	0.04 s / 0.50 s
600	0.02 s / 0.100 s

TIME-CURRENT CHARACTERISTIC CURVES

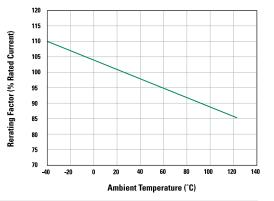




MICRO2™ FUSE TABLE

COLOR	G (A)	BULK 4000 PC	BULK 500 PC	BULK 50 PC	BOXED 5 PC	CARDED 5 PC
CODE	CURREN Rating	MATERIAL #	MATERIAL #	MATERIAL #	MATERIAL #	MATERIAL #
Tan	5A	0327005.ZXS	0327005.UXS	0327005.LXS	MIC2005.V	MIC2005.VP
Brown	7.5A	032707.5ZXS	032707.5UXS	032707.5LXS	MIC207.5V	MIC207.5VP
Red	10A	0327010.ZXS	0327010.UXS	0327010.LXS	MIC2010.V	MIC2010.VP
Blue	15A	0327015.ZXS	0327015.UXS	0327015.LXS	MIC2015.V	MIC2015.VP
Yellow	20A	0327020.ZXS	0327020.UXS	0327020.LXS	MIC2020.V	MIC2020.VP
Clear	25A	0327025.ZXS	0327025.UXS	0327025.LXS	MIC2025.V	MIC2025.VP
Green	30A	0327030.ZXS	0327030.UXS	0327030.LXS	MIC2030.V	MIC2030.VP

TEMPERATURE RERATING CURVE





MICRO3[™] Blade Fuse

The MICRO3[™] Fuse is the new standard for vehicle circuit protection.

1000.00

10.

4

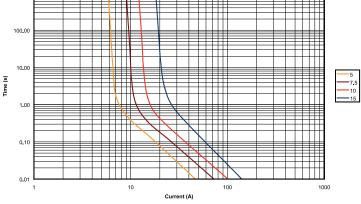
MICRO3[™] Blade Fuse

The MICRO3[™] Fuse is the new standard for vehicle circuit protection. The MICRO3[™] Fuse has 3 terminals and 2 fuse elements with a common center terminal. Its sub-miniature design meets the need for more circuits to be protected while utilizing less space and its ability to cope with high temperatures in adverse environments makes the MICRO3[™] Fuse the recommended choice for protection.



Voltage Rating: 32 VDC Interrupting Ratings: 1000A @ 32 VDC Operating Temperature Range: -40°C to +125°C

TIME-CURRENT CHARACTERISTIC CURVES





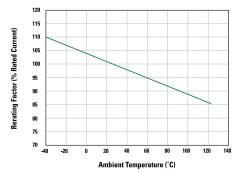
MICRO3[™] FUSE TABLE

COLOR	A)	BULK 2000 PC	BULK 50 PC	BOXED 5 PC	CARDED 5 PC
CODE	CURRENT Rating (A	MATERIAL #	MATERIAL #	MATERIAL #	MATERIAL #
Tan	5A	0337005.PXS	0337005.LXS	MIC3005.V	MIC3005.VP
Brown	7.5A	033707.5PXS	033707.5LXS	MIC307.5V	MIC307.5VP
Red	10A	0337010.PXS	0337010.LXS	MIC3010.V	MIC3010.VP
Blue	15A	0337015.PXS	0337015.LXS	MIC3015.V	MIC3015.VP

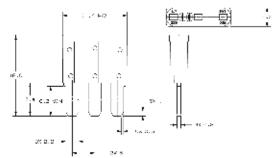
TIME-CURRENT CHARACTERISTICS

% of Rating	Opening Time Min / Max (s)
110	100 h / –
135	0.75 s / 120 s
160	0.30 s / 50 s
200	0.150 s / 5 s
350	0.04 s / 0.50 s
600	0.02 s / 0.100 s

TEMPERATURE RERATING CURVE



DIMENSIONS







MAXI Blade Fuse

The MAXI fuse uses "Diffusion Pill Technology" to provide predictable time delay characteristic and low heat dissipation.



MAXI Blade Fuse

MAXI Fuses are primarily used for under hood applications and are produced with a high temperature polymer and silver plated blades. They replace the commonly used fusible wire or fusible link to protect a high current segment or system of the wiring harness. Features Littelfuse designed industry standard color coding to indicate amp rating.

Voltage Rating: 32 VDC Interrupting Ratings: 1000A @ 32 VDC Operating Temperature Range: -40°C to +125°C Terminals: Ag plated



MAXI Smart Glow Blade Fuse

Smart Glow fuses are innovative automotive style fuses that feature an indicator light that glows when the fuse is blown, saving time to troubleshoot an open circuit.

Voltage Rating: 32 VDC Interrupting Ratings: 1000A @ 32 VDC Operating Temperature Range: -40°C to +125°C Terminals: Ag plated



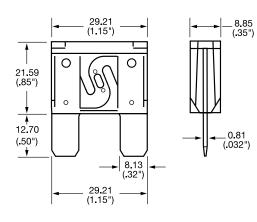
MAXI FUSE TABLE



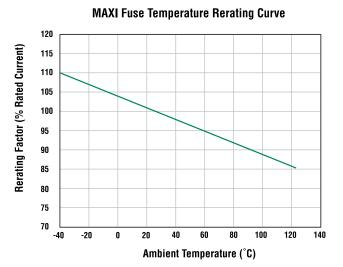
COLOR	NT (A)	BOXED		CARDED		CARDED			
CODE	CURRENT RATING (A)	MATERIAL #	CATALOG #	MATERIAL #	CATALOG #	NEW PACKAGING MATERIAL #	MATERIAL #	CATALOG #	NEW PACKAGING MATERIAL #
Yellow	20A	0MAX020.X	MAX20	0MAX020.XP	MAX20BP	0MAX020.XPA	0MAX020.XPGLO	30-1020	0MAX020.XPGLOA
Gray	25A	0MAX025.X	MAX25	0MAX025.XP	MAX25BP	0MAX025.XPA			
Green	30A	0MAX030.X	MAX30	0MAX030.XP	MAX30BP	0MAX030.XPA	0MAX030.XPGL0	30-1030	0MAX030.XPGL0A
Orange	40A	0MAX040.X	MAX40	0MAX040.XP	MAX40BP	0MAX040.XPA	0MAX040.XPGL0	30-1040	0MAX040.XPGL0A
Red	50A	0MAX050.X	MAX50	0MAX050.XP	MAX50BP	0MAX050.XPA	0MAX050.XPGL0	30-1050	0MAX050.XPGLOA
Blue	60A	0MAX060.X	MAX60	0MAX060.XP	MAX60BP	0MAX060.XPA	0MAX060.XPGL0	30-1060	0MAX060.XPGLOA
Tan	70A	0MAX070.X	MAX70				0MAX070.XPGL0	30-1070	0MAX070.XPGL0A
Clear	80A	0MAX080.X	MAX80	0MAX080.XP	MAX80BP	0MAX080.XPA	0MAX080.XPGL0	30-1080	0MAX080.XPGLOA
Purple	100A						0MAX100.XPGL0	30-1100	0MAX100.XPGLOA



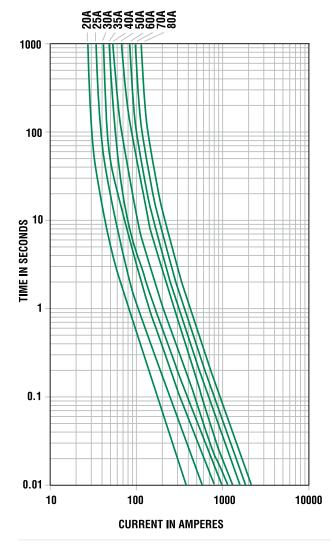
DIMENSIONS



TEMPERATURE RERATING CURVE



TIME-CURRENT CHARACTERISTIC CURVES



TIME-CURRENT CHARACTERISTICS

% of Rating	Opening Time Min / Max (s)
110	360,000 s / -
135	60 s / 1,800 s
200	2 s / 60 s
350	0.20 s / 7 s
600	0.040 s / 1 s



F

JCASE® High Amp Fuse

The JCASE[®] is a cartridge style fuse with female terminal design. JCASE[®] provides both increased time delay and low voltage drop to protect high current circuits. JCASE[®] has the ability to handle inrush currents. The JCASE[®] was designed and patented by Littelfuse.



JCASE® Fuse

Littelfuse patented high current fuse introduced in 1997 designed to replace the MAXI fuse and cartridge style fuses. Currently OEM on many new domestic and Japanese models. Smaller space saving footprint is being designed in by many OEM's. Patented technology provides both increased time delay and low voltage drop. Features ANSI standard OCR-A font for visual inspection systems, double spring-beam box terminal and unique secondary locking feature holds terminal firmly in place.

Voltage Rating Characteristics: 32V AC/DC Slo-Blo® Interrupting Ratings: 1000A @ 32 VDC Operating Temperature Range: -40°C to +125°C Insertion Force: 53N max. (12lb) Extraction Force: 9N min. (2lb)

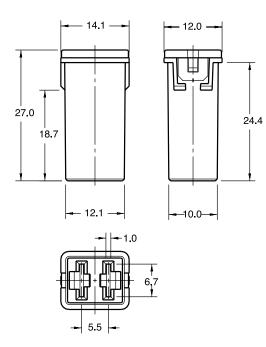


JCASE® FUSE TABLE

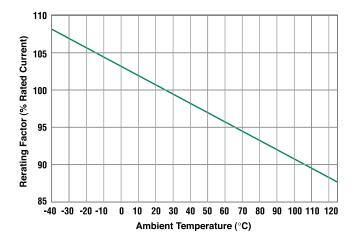
COLOR	NT (A)	BOXE	BOXED		CARDED	
CODE	CURRENT Rating (A)	MATERIAL #	CATALOG #	MATERIAL #	CATALOG #	NEW PACKAGING MATERIAL #
Blue	20A	JCAS020.X	JCAS20	JCAS020.XP	JCAS20BP	JCAS020.XPA
White	25A	JCAS025.X	JCAS25	JCAS025.XP	JCAS25BP	JCAS025.XPA
Pink	30A	JCAS030.X	JCAS30	JCAS030.XP	JCAS30BP	JCAS030.XPA
Green	40A	JCAS040.X	JCAS40	JCAS040.XP	JCAS40BP	JCAS040.XPA
Red	50A	JCAS050.X	JCAS50	JCAS050.XP	JCAS50BP	JCAS050.XPA
Yellow	60A	JCAS060.X	JCAS60	JCAS060.XP	JCAS60BP	JCAS060.XPA



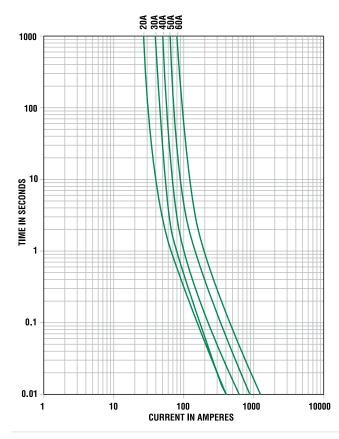
DIMENSIONS



TEMPERATURE RERATING CURVE




TIME-CURRENT CHARACTERISTIC CURVES



TIME-CURRENT CHARACTERISTICS

% of Rating	Opening Time Min / Max (s)
100	360,000 s / -
135	60 s / 1800 s
200	4 s / 60 s
350	0.200 s / 7 s
600	0.040 s / 1 s







7

Low Profile JCASE[®] Fuse

The Low Profile JCASE[®] fuse has similar performance characteristics as the standard JCASE[®] fuse. The lower overall height reduction allows for more space and weight savings and also allows for a shorter male blade terminal, saving additional weight and material in fuse box designs.

Low Profile JCASE® Fuse

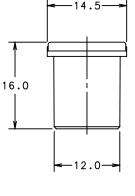
Smaller space saving footprint is being designed in by many OEM's. Patented technology provides both increased time delay and low voltage drop. Features ANSI standard OCR-A font for visual inspection systems, double spring-beam box terminal and unique secondary locking feature holds terminal firmly in place.

Voltage Rating: 58 VDC Interrupting Rating: 1000A @ 58 VDC Operating Temperature Range: -40°C to + 125°C Insertion Force: 53N Max. (12 lb.) Extraction Force: 9N Min (2 lb.)

DIMENSIONS

TIME-CURRENT CHARACTERISTICS

% of Rating	Opening Time Min / Max (s)
100	360,000 s / -
135	60 s / 1800 s
200	4 s / 60 s
350	0.200 s / 7 s
600	0.040 s / 1 s



6.8

0

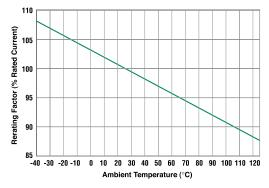
5 5



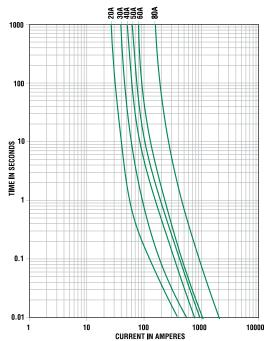
LOW PROFILE JCASE® FUSE TABLE

COLOR	BOXED		CARDED			
CODE	CURRENT Rating (a)	MATERIAL #	CATALOG #	MATERIAL #	CATALOG #	NEW PACKAGING MATERIAL #
Blue	20A	LJCA020.X	LJCA20	LJCA020.XP	LJCA20BP	LJCA020.XPA
White	25A	LJCA025.X	LJCA25			LJCA025.XPA
Pink	30A	LJCA030.X	LJCA30	LJCA030.XP	LJCA30BP	LJCA030.XPA
Green	40A	LJCA040.X	LJCA40	LJCA040.XP	LJCA40BP	LJCA040.XPA
Red	50A	LJCA050.X	LJCA50	LJCA050.XP	LJCA50BP	LJCA050.XPA
Yellow	60A	LJCA060.X	LJCA60	LJCA060.XP	LJCA60BP	LJCA060.XPA

TEMPERATURE RERATING CURVE



TIME-CURRENT CHARACTERISTIC CURVES





MCASE™ Fuse

The MCASE[™] is the latest cartridge style fuse with female terminals for 2.8 mm male terminals.

MCASE[™] Fuse

It has a miniaturized footprint for optimal usage of space. It is a time delayed fuse and can handle inrush currents. MCASE[™] is designed and patented by Littelfuse.

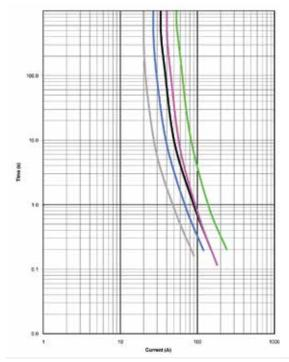
Voltage Rating: 32 VDC Interrupting Ratings: 1000A @ 32 VDC Operating Temperature Range: -40°C to +125°C Insertion Force: 44.1N Max. (9.9 lb.) Extraction Force: 4N Min. (0.9 lb). | 24.5N Max. (5.5 lb)



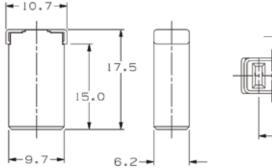
TIME-CURRENT CHARACTERISTICS

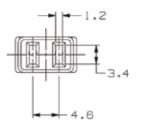
% of Rating	Opening Time Min / Max (s)
100	100 hrs / –
135	60 s / 1800 s
200	5 s / 60 s
350	0.2 s / 7 s
600	0.04 s / 1 s

TIME-CURRENT CHARACTERISTIC CURVES



DIMENSIONS








MCASETM FUSE TABLE

COLOR	NT (A)	BULK 2000 PC	BULK 500 PC	BOXED 1 PC	CARDED
CODE	CURRENT Rating (A	MATERIAL #	MATERIAL #	MATERIAL #	MATERIAL #
Gray	15A	0695015.PX4	0695015.U	MCAS015.X	MCAS015.XP
Blue	20A	0695020.PX4	0695020.U	MCAS020.X	MCAS020.XP
White	25A	0695025.PX4	0695025.U	MCAS025.X	MCAS025.XP
Pink	30A	0695030.PX4	0695030.U	MCAS030.X	MCAS030.XP
Green	40A	0695040.PX4	0695040.U	MCAS040.X	MCAS040.XP
Shunt -	2000 pc	0695900.PX4			
Shunt -	500 pc	0695900.UX4			





PAL Auto Link Fuses

Commonly found on many Japanese and Domestic built vehicles in current ratings up to 140 amperes. Available with female connector, male connector, bent connector and locking female connector. Color coded to indicate amp rating.

A. AUTO LINK PAL FEMALE TERMINAL

COLOR	TN (Å	BOXED		CARDED			
CODE	CURRENT RATING (A	MATERIAL #	CATALOG #	MATERIAL #	CATALOG #	NEW PACKAGING MATERIAL #	
Blue	20A	0PAL020.X	PAL020	0PAL020.XP	PAL020BP	0PAL020.XPA	
Pink	30A	0PAL030.X	PAL030	0PAL030.XP	PAL030BP	0PAL030.XPA	
Green	40A	0PAL040.X	PAL040	0PAL040.XP	PAL040BP	0PAL040.XPA	
Red	50A	0PAL050.X	PAL050	0PAL050.XP	PAL050BP	0PAL050.XPA	
Yellow	60A	0PAL060.X	PAL060	0PAL060.XP	PAL060BP	0PAL060.XPA	



B. AUTO LINK PAL STRAIGHT MALE TERMINAL

COLOR	۲ĝ	BOXED		CARDED			
CODE	CURRENT Rating (A)	MATERIAL #	CATALOG #	MATERIAL #	CATALOG #	NEW PACKAGING MATERIAL #	
Pink	30A	0PAL130.X	PAL130	0PAL130.XP	PAL130BP	0PAL130.XPA	
Yellow	60A	0PAL160.X	PAL160	0PAL160.XP	PAL160BP	0PAL160.XPA	
Black	80A	0PAL180.X	PAL180	0PAL180.XP	PAL180BP	0PAL180.XPA	
Blue	100A	0PAL1100X	PAL1100	0PAL1100XP	PAL1100BP	0PAL1100XPA	
Gray	120A	0PAL1120X	PAL1120	0PAL1120XP	PAL1120BP	0PAL1120XPA	

C. AUTO LINK PAL 13/16" BENT MALE TERMINAL

001.00	₽₹	BOX	ED		CARDED		
COLOR CODE	CURRENT RATING (A)	MATERIAL #	CATALOG MATERIAL # #		CATALOG #	NEW PACKAGING MATERIAL #	
Pink	30A	0PAL230.X	PAL230	0PAL230.XP	PAL230BP	0PAL230.XPA	
Green	40A	0PAL240.X	PAL240	0PAL240.XP	PAL240BP	0PAL240.XPA	
Red	50A	0PAL250.X	PAL250	0PAL250.XP	PAL250BP	0PAL250.XPA	
Yellow	60A	0PAL260.X	PAL260	0PAL260.XP	PAL260BP	0PAL260.XPA	
	70A	0PAL270.X	PAL270	0PAL270.XP	PAL270BP	0PAL270.XPA	
Black	80A	0PAL280.X	PAL280	0PAL280.XP	PAL280BP	0PAL280.XPA	
Blue	100A	0PAL2100X	PAL2100	0PAL2100XP	PAL2100BP	0PAL2100XPA	
Gray	120A	0PAL2120X	PAL2120	0PAL2120XP	PAL2120BP	0PAL2120XPA	
Purple	140A			0PAL2140XP	PAL2140BP	0PAL2140XPA	

D. AUTO LINK PAL MINI FEMALE TERMINAL

	b F€ BOXE		ED			
COLOR CODE	CURREN RATING	MATERIAL #	CATALOG #	MATERIAL #	CATALOG #	NEW PACKAGING MATERIAL #
Pink	30A	0PAL330.X	PAL330	0PAL330.XP	PAL330BP	0PAL330.XPA
Green	40A	0PAL340.X	PAL340	0PAL340.XP	PAL340BP	0PAL340.XPA

E. AUTO LINK PAL 9/16" BENT MALE TERMINAL

COLOR	A)	BOX	ED		CARDED	
CODE	CURRENT RATING (A)	MATERIAL #	CATALOG #	MATERIAL #	CATALOG #	NEW PACKAGING MATERIAL #
Pink	30A	0PAL430.X	PAL430	0PAL430.XP	PAL430BP	0PAL430.XPA
Green	40A	0PAL440.X	PAL440	0PAL440.XP	PAL440BP	0PAL440.XPA
Red	50A	0PAL450.X	PAL450	0PAL450.XP	PAL450BP	0PAL450.XPA
Black	80A	0PAL480.X	PAL480	0PAL480.XP	PAL480BP	0PAL480.XPA
Blue	100A	0PAL4100X	PAL4100	0PAL4100XP	PAL4100BP	0PAL4100XPA
White	120A			0PAL4120XP	PAL4120BP	0PAL4120XPA
Purple	140A			0PAL4140XP	PAL4140BP	0PAL4140XPA

F. AUTO LINK PAL LOCKING FEMALE TERMINAL

COLOR	A)	BOXI	D	CARDED		
CODE	CURRE	MATERIAL #	CATALOG #	MATERIAL #	CATALOG #	NEW PACKAGING MATERIAL #
	25A	0PAL525.X	PAL525	0PAL525.XP	PAL525BP	0PAL525.XPA
Green	30A	0PAL530.X	PAL530	0PAL530.XP	PAL530BP	0PAL530.XPA



GLASS Fuses

AG and SFE fuses were designed into North American vehicles prior to 1981. Glass fuses are also used for auto accessory applications.





AG Fuses

50

Originally stood for "all glass." The automotive industry uses the "AG" prefix (AGC, AGW) for most glass fuses. They vary in length, diameter and amperage rating.

BOXED

Voltage Rating: 32V AC/DC 250V may be substituted



Glass fuses designed to specifications set

CARDED

SFE Fuses

replacement.

by the Society of Fuse Engineers. All are 1/4 inch in diameter, but vary in length according to the ampere

Voltage Rating: 32V AC/DC 250V may be substituted

rating to ensure accurate fuse



BOXED

GBC Fuses

A thermoplastic type, torpedo shaped fuse that can be currently found in many European cars. Consisting of a heat resistant body, the fuse element stretches over the exterior of the body from end to end. The bodies vary in color (by amperage) to ensure proper replacement.

CARDED

CATALOG#

AGU40BPG

AGU50BPG

AGU60BPG

AGW5BP

AGW15BP

AGW20BP

AGW30BP

AGX20BP

AGX25BP

AGX30BP

GBC8BP

GBC16BP

GBC25BP

SFE4BP

SFE6BP

SFE7.5BP

SFE9BP

SFE14BP

SFE20BP

SFE30BP



NEW PACKAGING

0AGU040.VPGA

0AGU050.VPGA

0AGU060.VPGA

0AGW005.VPA

0AGW015.VPA

0AGW020.VPA

0AGW030.VPA

0AGX020.VPA

0AGX025.VPA

0AGX030.VPA

0GBC008.VPA

0GBC016.VPA

0GBC025.VPA

0SFE004.VPA

0SFE006.VPA

0SFE07.5VPA

0SFE009.VPA

0SFE014.VPA

0SFE020.VPA

0SFE030.VPA

Voltage Rating: 32V AC/DC 250V may be substituted

9	BOXED		CARDED			2 9	BOXED		
RATING (A)	MATERIAL#	CATALOG#	MATERIAL#	CATALOG#	NEW PACKAGING MATERIAL #	CURRENI RATING	MATERIAL#	CATALOG#	ŧ
			AGA						1
1A	0AGA001.V	AGA1	0AGA001.VP	AGA1BP	0AGA001.VPA	20A	0AGU020.T	AGU20	
2A	0AGA002.V	AGA2	0AGA002.VP	AGA2BP	0AGA002.VPA	25A	0AGU025.T	AGU25	
3A	0AGA003.V	AGA3	0AGA003.VP	AGA3BP	0AGA003.VPA	30A	0AGU030.T	AGU30	
5A	0AGA005.V	AGA5	0AGA005.VP	AGA5BP	0AGA005.VPA	35A	0AGU035.T	AGU35	
6A	0AGA006.V	AGA6				40A	0AGU040.T	AGU40	
7.5A	0AGA07.5V	AGA7.5				50A	0AGU050.T	AGU50	
10A	0AGA010.V	AGA10	0AGA010.VP	AGA10BP	0AGA010.VPA	60A	0AGU060.T	AGU60	
15A	0AGA015.V	AGA15	0AGA015.VP	AGA15BP	0AGA015.VPA				
20A	0AGA020.V	AGA20	0AGA020.VP	AGA20BP	0AGA020.VPA	1A	0AGW001.V	AGW1	
25A	0AGA025.V	AGA25				1.5A	0AGW01.5V	AGW1.5	
30A	0AGA030.V	AGA30	0AGA030.VP	AGA30BP	0AGA030.VPA	2.5A	0AGW02.5V	AGW2.5	
			AGC			3A	0AGW003.V	AGW3	
.5A	0AGC.500V	AGC.500				4A	0AGW004.V	AGW4	
1A	0AGC001.V	AGC1	0AGC001.VP	AGC1BP	0AGC001.VPA	5A	0AGW005.V	AGW5	
1.5A	0AGC01.5V	AGC1.5	0AGC01.5VP	AGC1.5BP	0AGC01.5VPA	6A	0AGW006.V	AGW6	
2A	0AGC002.V	AGC2	0AGC002.VP	AGC2BP	0AGC002.VPA	15A	0AGW015.V	AGW15	
2.5A	0AGC02.5V	AGC2.5	0AGC02.5VP	AGC2.5BP	0AGC2.5VPA	20A	0AGW020.V	AGW20	
3A	0AGC003.V	AGC3	0AGC003.VP	AGC3BP	0AGC003.VPA	30A	0AGW030.V	AGW30	
4A	0AGC004.V	AGC4	0AGC004.VP	AGC4BP	0AGC004.VPA				
5A	0AGC005.V	AGC5	0AGC005.VP	AGC5BP	0AGC005.VPA	2A	0AGX002.V	AGX2	
6A	0AGC006.V	AGC6	0AGC006.VP	AGC6BP	0AGC006.VPA	2A 3A	0AGX002.V	AGX2	
7A	0AGC007.V	AGC7				20A	0AGX003.V	AGX20	
7.5A	0AGC07.5V	AGC7.5	0AGC07.5VP	AGC7.5BP	0AGC07.5VPA				
8A	0AGC008.V	AGC8				25A	0AGX025.V	AGX25	
10A	0AGC010.V	AGC10	0AGC010.VP	AGC10BP	0AGC010.VPA	30A	0AGX030.V	AGX30	
15A	0AGC015.V	AGC15	0AGC015.VP	AGC15BP	0AGC015.VPA				
20A	0AGC020.V	AGC20	0AGC020.VP	AGC20BP	0AGC020.VPA	5A	0GBC005.V	GBC5	
25A	0AGC025.V	AGC25	0AGC025.VP	AGC25BP	0AGC025.VPA	8A	0GBC008.V	GBC8	
30A	0AGC030.V	AGC30	0AGC030.VP	AGC30BP	0AGC030.VPA	16A	0GBC016.V	GBC16	
35A	0AGC035.V	AGC35	0AGC035.VP	AGC35BP	0AGC035.VPA	25A	0GBC025.V	GBC25	
			AGU						
1A	0AGU001.T	AGU1				4A	0SFE004.V	SFE4	
2A	0AGU002.T	AGU2				6A	0SFE006.V	SFE6	
3A	0AGU003.T	AGU3				7.5A	0SFE07.5V	SFE7.5	
4A	0AGU004.T	AGU4				9A	0SFE009.V	SFE9	
5A	0AGU005.T	AGU5				14A	0SFE014.V	SFE14	
10A	0AGU010.T	AGU10				20A	0SFE020.V	SFE20	
15A	0AGU015.T	AGU15				30A	0SFE030.V	SFE30	





Glass and Ceramic Fuses

A complete line of 3 AG 1" x 1-1/4" fuses designed for battery chargers, diagnostic equipment, appliances and sophisticated electronic equipment. Available bulk, boxed, and carded. Consult your Littelfuse representative or factory for information on glass and ceramic fuses.

3AG SLO-BLO® Indicating Fuse

Littelfuse patented design Indicating fuse instantly shows whether fuse is blown through discoloration of the glass body. Reduces downtime by eliminating time consuming circuit testing and guesswork. This unique design offers the same characteristics as the standard 3AG Slo-Blo 313 fuse.

Voltage Rating: 250V (1/2 - 8A), 32V (10A). Approvals: UL listed: 1/2 - 8A, Recognized under the Components Program of UL: 10A, CSA Certified: 1/2 - 8A.

BOXED	VOLTAGE RATING	DESCRIPTION
313.500VID	250V	1/2A Indicating 3AG Slo-Blo
313001VID	250V	1A Indicating 3AG Slo-Blo
3131.50VID	250V	1-1/2A Indicating 3AG Slo-Blo
313002VID	250V	2A Indicating 3AG Slo-Blo
313003VID	250V	3A Indicating 3AG Slo-Blo
313004VID	250V	4A Indicating 3AG Slo-Blo
313005VID	250V	5A Indicating 3AG Slo-Blo
3136.25VID	250V	6-1/4A Indicating 3AG Slo-Blo
313007VID	250V	7A Indicating 3AG Slo-Blo
313008VID	250V	8A Indicating 3AG Slo-Blo
313010VID	32V	10A Indicating 3AG Slo-Blo

3AG Fast-Acting Fuse

Fast-acting protection of electronic equipment and appliances. The circuit protection standard for cost effective reliability and performance.

Voltage Rating: 250V (1/4 – 10A), 32V (10A – 35A). Approvals: UL listed and CSA Certified.

BOXED	VOLTAGE RATING	DESCRIPTION
312.250V	250V	1/4A 3AG Fast-Acting
312.500V	250V	1/2A 3AG Fast-Acting
312.750V	250V	3/4A 3AG Fast-Acting
312001V	250V	1A 3AG Fast-Acting
3121.25V	250V	1-1/4A 3AG Fast-Acting
31201.5V	250V	1-1/2A 3AG Fast-Acting
312002V	250V	2A 3AG Fast-Acting
31202.5V	250V	2-1/2A 3AG Fast-Acting
312003V	250V	3A 3AG Fast-Acting
312004V	250V	4A 3AG Fast-Acting
312005V	250V	5A 3AG Fast-Acting
312006V	250V	6A 3AG Fast-Acting
312007V	250V	7A 3AG Fast-Acting
312008V	250V	8A 3AG Fast-Acting
312010V	250V	10A 3AG Fast-Acting

3AG Slo-Blo® Fuse

3AG (313) series Slo-Blo[®] fuses have a time delay in the overload range, which provides superior protection for inductive loads such as motors, transformers and solenoids.

Voltage Rating: 250V (1/4 – 8A), 32V (10A – 30A). Approvals: UL listed: 1/2 – 8A, Recognized under the Components Program of UL: 10A – 30A, CSA Certified: 1/2 – 8A.

BOXED	VOLTAGE RATING	DESCRIPTION
313.250V	250V	1/4A 3AG Slo-Blo
313.500V	250V	1/2A 3AG Slo-Blo
313.750V	250V	3/4A 3AG Slo-Blo
313001V	250V	1A 3AG Slo-Blo
31201.5V	250V	1-1/2A 3AG Slo-Blo
313002V	250V	2A 3AG Slo-Blo
31302.5V	250V	2-1/2A 3AG Slo-Blo
313003V	250V	3A 3AG Slo-Blo
313004V	250V	4A 3AG Slo-Blo
313005V	250V	5A 3AG Slo-Blo
3136.25V	250V	6-1/4A 3AG Slo-Blo
313008V	250V	8A 3AG Slo-Blo
313010V	32V	10A 3AG Slo-Blo
313015V	32V	15A 3AG Slo-Blo

3AG Normal-Blo Fuse

3AG (311) series Normal-Blo fuses are for use in radios, amplifiers, etc. Features straight type fuse element positioned to center of fuse for easy identification of blown fuse.

Voltage Rating: 32V.

BOXED	VOLTAGE RATING	DESCRIPTION
311005V	32V	5A 3AG Normal-Blo
311010V	32V	10A 3AG Normal-Blo
311015V	32V	15A 3AG Normal-Blo
311025V	32V	20A 3AG Normal-Blo



8AG Normal-Blo Fuse

8AG (362) series Normal-Blo fuses are smaller in size (1/4" x 1") and are designed to be used where space limitations prevent the use of 3AG fuses.

Voltage Rating: 32V.

Approvals: UL listed: 1/8 – 5A, CSA Certified: 1/4 – 5A.

BOXED	VOLTAGE RATING	DESCRIPTION
362002V	32V	2A 8AG Normal-Blo
362005V	32V	5A 8AG Normal-Blo

3AB Fast-Acting & Slo-Blo® Ceramic Fuse

Ceramic body construction permits higher interrupting and voltage ratings. Ideal for applications where high current loads are expected.

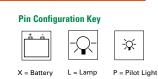
Voltage Rating: 250V (1/8 - 20A), 125V (25 - 30A).

Approvals: UL listed and CSA Certified: 1/8 – 15A, Recognized under the Components Program of

UL: 20 – 30A.

BOXED	VOLTAGE RATING	DESCRIPTION
314010V	250V	10A 3AB Fast-Acting
314015V	250V	15A 3AB Fast-Acting
314020V	250V	20A 3AB Fast-Acting
326015V	250V	15A 3AB Slo-Blo









Flashers

Littelfuse Flashers meet D.O.T., S.A.E. and all applicable state and federal requirements.

TYPE OF LOAD

Variable: Variable load flashers will handle a range of lamps as needed up to the total specified.

Exact: Exact load flashers will flash only the number of lamps for which it is rated. These are typically for OEM replacement applications.

LAMP CAPACITY

The total number of lamps energized in the circuit.

TERMINAL COUNT

Two or three terminals — always match the terminal configuration being replaced.

DESIGN

Thermal: Thermal (Bi-Metal) flashers are a mechanical device that operate through the heating and cooling of a bi-metal strip, opening and closing the contacts, causing the lamps to "flash".

Electronic: Electronic flashers are comprised of an electro-mechanical relay with an opposing A and B coil. A capacitor prevents one coil from pulling in relay contacts until it is fully charged. The charging and discharging of the capacitor along with a resistor determine the flash rate and set duty cycle (on/off time).

In some cases you can replace a Thermal Flasher with an Electronic Flasher but never replace an Electronic Flasher with a Thermal Flasher.

THERMAL FLASHERS

Universal Variable For Domestic Cars

- Universal design replaces most popular part numbers 536 and 552.
- Replaces 12-volt, two terminal flashers.
- Capacity
- *Turn Signals:* Flashes two to three 32 C.P. standard or long-life lamps.
- Hazard Warning: Flashes two to six lamps.
- Features durable, heavy duty thermal flashing mechanism for increased reliability.
- Quality construction ensures continued operation even under harsh temperature and humidity environmental factors.

\$	ALS	ş	BO	XED		CARDED		
/OLTS	TERMINALS	LAMPS	MATERIAL	CATALOG	MATERIAL	CATALOG	NEW PACKAGING	
	Ë		#	#	#	#	MATERIAL #	
12	2	2-6	0FLR536/552	FLR536/552	0FLR536/552P	FLR536/552BP	0FLR536/552PA	



Variable For Import Cars/Domestic Trucks

- Replaces most 12 volt, three terminal flashers.
- Capacity
 Turn Signalay Flashes two to three
- Turn Signals: Flashes two to three 32 C.P. standard or long-life lamps.
- Hazard Warning: Flashes two to six lamps.
- Separate pilot circuit and durable, heavy duty thermal flashing mechanism for increased reliability.
- Quality construction ensures continued operation even under harsh temperature and humidity environmental factors.

ŝ	ALS	STE 25 BOXED		CARDED				
VOLTS	TERMINALS	LAMPS	MATERIAL #	CATALOG #	MATERIAL #	CATALOG #	NEW PACKAGING MATERIAL #	
12	3	2-6	0FLR0550X	FLR550	0FLR0550XP	FLR550BP	0FLR0550XPA	

Variable For Cars and Light Trucks

- Replaces 12 volt, three terminal flashers.
- Capacity
 - Turn Signals: Flashes two to three 32 C.P. standard or long-life lamps.
- Hazard Warning: Flashes two to six lamps.
- Features durable, heavy duty thermal flashing mechanism for increased reliability.
- · Quality construction ensures continued operation even under harsh temperature and humidity environmental factors.

Ś	s	BO	XED		CARDED			
VOLTS	LAMPS	MATERIAL #	CATALOG #	MATERIAL #	CATALOG #	NEW PACKAGING MATERIAL #		
12	2-6	0FLR0569X	FLR569	0FLR0569XP	FLR569BP	0FLR0569XPA		
12	1-8			0FLR0575XP	FLR575BP	0FLR0575XPA		
12	2-6			0FLR0577XP	FLR577BP	0FLR0577XPA		
12	1-12			0FLR0232XP	FLR232BP	0FLR0232XPA		
12	1-12	0FLR0233X	FLR233					
24	1-12	0FLR0234X	FLR234	0FLR0234XP		0FLR0234XPA		
12	1-12	0FLR0246X	FLR246	0FLR0246XP		0FLR0246XPA		
12	2-6			0FLR0726XP	FLR727BP	0FLR0726XPA		
12	2-6			0FLR0727XP	FLR727BP	0FLR0727XPA		
12	2-6	0FLR0757X	FLR757	0FLR0757XP		0FLR757XPA		
12	2-6			0FLR0758XP	FLR758BP	0FLR0758XPA		
12	3-6			0FLR0759XP	FLR759BP	0FLR0759XPA		
12	2-6			0FLR0760XP	FLR760BP	0FLR0760XPA		
12	2-4	0FLR0761X	FLR761	0FLR0761XP		0FLR0761XPA		
12	3-6	0FLR0762X	FLR762	0FLR0762XP	FLR762BP	0FLR0762XPA		
12	Loud	0FLR0763X	FLR763					
12	Loud	0FLR0764X	FLR764					
12	8	0ELC0449X						
12	3					0FLR30WWXPA		
12	10	0ELC0455X						









ELittelluse® HEAVY DUTY ELECTRONIC

FLASHER FLR762 12 VOLT







MODULE ELCASS



11



Circuit Breakers

Type I – Automatic Reset

Cycles or continuously resets until the fault is corrected. Type I circuit breakers are typically used to protect circuits which occasionally experience momentary overloads such as wiper motor and headlamp circuits where a self resetting device is preferred.

Type II – Modified Reset

Non-cycling, remains in open position while there is power to the circuit. Resets when ignition is turned off. Type II circuit breakers are typically used in applications where fuse replacement is objectionable, such as power window, seat and sunroof circuits.

Type III – Manual Reset

Manually resettable circuit breakers remain in the open position until a button, lever or other external reset device is manually depressed. Type III circuit breakers are typically used in applications where a manual reset is desired for safe diagnosis of a circuit fault.



MINI[®] Circuit Breakers Standard Mini Footprint Circuit Breakers:

Designed to fit in a MINI[®] Blade fuse block or panel. SAE Type II used primarily as a wiring harness protector in 12 volt DC automotive systems. Conforms to SAE J553C standard.

CURRENT	BOXED					
RATING (A)	MATERIAL #	CATALOG #				
5A	0MIB005.X	MIB5				
10A	0MIB010.X	MIB10				
15A	0MIB015.X	MIB15				
20A	0MIB020.X	MIB20				
25A	0MIB025.X	MIB25				
30A	0MIB030.X	MIB30				



Wide Mini Footprint Circuit Breakers

Direct factory replacement for many domestic OEM applications. Designed to fit either in an ATO[®] or MINI[®] Blade fuse block or panel. Their blade configuration is of the MINI design and fit in a standard ATO fuse slot or across two MINI slots. Available in either SAE Type I cycling or SAE Type II non-cycling used primarily as a wiring harness protector in 12 volt DC automotive systems. Conforms to SAE J553C standard.

	CURRENT	APPLICATION	BOXE	D
	RATING (A)	AFFLIGATION	MATERIAL #	CATALOG #
NG	15A	Heavy Truck Headlamp	0MMB015.X	MMB15
CYCLING	20A Automotive Headlamp		0MMB020.X	MMB20
(D	10A	Heavy Duty Truck	0MNB010.X	MNB10
LIN	15A	Heavy Duty Truck	0MNB015.X	MNB15
NON-CYCLING	20A	Automotive/Heavy Truck	0MNB020.X	MNB20
25A		Automotive/Heavy Truck	0MNB025.X	MNB25
2	30A	Automotive/Heavy Truck	0MNB030.X	MNB30



Specialty OEM Circuit Breakers

Direct factory replacement for many domestic OEM vehicles. SAE Type I and Type II modified reset used primarily as a wiring harness protector in 12 volt DC automotive systems. Conforms to SAE J553C standard. Designed to mount in ATO style fuse blocks and panels.

CURRENT			BOXED		CARDED		
RATING (A)	APPLICATION	OEM #	MATERIAL #	CATALOG #	MATERIAL #	CATALOG #	NEW PACKAGING MATERIAL #
20A	Automotive Headlamp	GM# 12040816			0ACB020.XP	ACB20	0ACB020.XPA
30A	Power Windows, & Locks	GM# 01252240			0ACB030.XP	ACB30	0ACB030.XPA
20A	Power Windows	Ford# 83507005	0FCB020.X	FCB20	0FCB020.XP	FCB20BP	0FCB020.XPA
25A	Windows, Seats & Locks	Ford# D9AB- 14526-BA Chrysler# 4527053	OCCB025.X	CCB25	OCCB025.XP	CCB25BP	OCCB025.XPA





Universal Circuit Breakers

Universal Circuit Breakers function identically and have same internal components as OEM breakers but offer the versatility of snap off terminals for greater flexibility. SAE Type II modified reset used primarily as a wiring harness protector in 12 volt DC automotive systems. Meets OEM requirements. Conforms to SAE J553C standard. Designed to mount in ATO style fuse blocks and panels.

۶	BOXE	D	BOXED		BOXED I	BULK	CARDED		
CURRENT RATING (A)	MATERIAL #	CATALOG #	MATERIAL #	CATALOG #	MATERIAL #	CATALOG #	MATERIAL #	CATALOG #	NEW PACKAGING MATERIAL #
5A	0UCB005.X	UCB5	BUCB005.H	BUCB5H	BUCB005.Z	BUCB5	OUCB005.XP	UCB5BP	0UCB005.XPA
6A							OUCB006.XP	UCB6BP	0UCB006.XPA
8A							OUCB008.XP	UCB8BP	0UCB008.XPA
10A	0UCB010.X	UCB10	BUCB010.H	BUCB10H	BUCB010.Z	BUCB10	OUCB010.XP	UCB10BP	0UCB010.XPA
15A	0UCB015.X	UCB15	BUCB015.H	BUCB15H	BUCB015.Z	BUCB15	OUCB015.XP	UCB15BP	0UCB015.XPA
20A	0UCB020.X	UCB20	BUCB020.H	BUCB20H	BUCB020.Z	BUCB20	OUCB020.XP	UCB20BP	0UCB020.XPA
25A	0UCB025.X	UCB25	BUCB025.H	BUCB25H	BUCB025.Z	BUCB25	OUCB025.XP	UCB25BP	0UCB025.XPA
30A	0UCB030.X	UCB30	BUCB030.H	BUCB30H	BUCB030.Z	BUCB30	OUCB030.XP	UCB30BP	0UCB030.XPA







MAXI Circuit Breakers

Fuse Clip Circuit Breakers

BOXED

CATALOG

#

CBF10

CBF15

CBF20

CBF25

CBF30

CBF35

CBF40

MATERIAL

#

0CBF010.Z

0CBF015.Z

0CBF020.Z

0CBF025.Z

0CBF030.Z

0CBF035.Z

0CBF040.Z

CURRENT SATING (A

10A

15A

20A

25A

30A

35A

40A

Direct factory replacement for many domestic OEM applications. Designed to fit a MAXI Blade fuse block or panel. Available in either SAE Type I cycling or SAE Type II non-cycling. Used primarily as a wiring harness protector in 12 volt DC automotive systems. Meet OEM requirements. Conforms to SAE J553C standard.

	CURRENT		0534.4	BOXE	D
	RATING (A)	APPLICATION	OEM #	MATERIAL #	CATALOG #
۶N	20A	Automotive Headlamp	GM# 12065132	OMCB020.X	MCB20
CYCLING	30A	Automotive Headlamp, Seats & Wipers	GM# 12088553	0MCB030.X	MCB30
C	40A			0MCB040.X	MCB40
- DN	10A	Automotive Power Devices Heavy Truck & Auto Cooling Fan	GM# 12077842 Ford# FGHT-14526-KA	0MXB020.X	MXB20
NON- CYCLING	15A	Automotive Power Window Heavy Truck & Auto Cooling Fan & Power Window	GM# 12077843 Ford# F6HT-14526-LA	0MXB020.X	MXB30

Direct replacement for many OEM applications. Designed for glass fuses without physical alteration in the system. Fits 1-1/4" fuse clips. SAE Type II non-cycling used primarily as a wiring harness protector in 12

CARDED

CATALOG

CBF10BP

CBF15BP

CBF20BP

CBF25BP

CBF30BP

CBF35BP

CBF40BP

NEW PACKAGING

MATERIAL #

0CBF010.XPA

0CBF015.XPA

0CBF020.XPA

0CBF025.XPA

0CBF030.XPA

0CBF035.XPA

0CBF040.XPA









Stud Type Low Voltage (6–12 Volts) Circuit Breakers

volt DC automotive systems. Conforms to SAE J553C standard.

MATERIAL

#

0CBF010.XP

0CBF015.XP

0CBF020.XP

0CBF025.XP

0CBF030.XP

0CBF035.XP

0CBF040.XP

SAE Type I automatic reset provides protection in installations where it is not possible to manually reset a breaker because of location or safety requirements. Used primarily as a wiring harness protector in 12 volt DC automotive systems. Conforms to SAE J553C standard. Available with mounting bracket-change part number from 812 to 813, e.g. 813005 ST.

NT (A)	BOXED W/O B	RACKET	BOXED W/ BRACKET		CARDED		
CURRENT RATING (A)	MATERIAL #	CATALOG #	MATERIAL #	CATALOG #	MATERIAL #	CATALOG #	NEW PACKAGING MATERIAL #
5A	0812005.ZXST	812005ST	0813005.ZXST	813005ST			
6A	0812006.ZXST	812006ST	0813006.ZXST	813006ST			
8A	0812008.ZXST	812008ST	0813008.ZXST	813008ST			
10A	0812010.ZXST	812010ST	0813010.ZXST	813010ST			
15A	0812015.ZXST	812015ST	0813015.ZXST	813015ST			
20A	0812020.ZXST	812020ST	0813020.ZXST	813020ST	0813020.XP	813020BP	0813020.XPA
25A	0812025.ZXST	812025ST	0813025.ZXST	813025ST			
30A	0812030.ZXST	812030ST	0813030.ZXST	813030ST	0813030.XP	813030BP	0813030.XPA
35A	0812035.ZXST	812035ST	0813035.ZXST	813035ST			
40A	0812040.ZXST	812040ST	0813040.ZXST	813040ST	0813040.XP	813040BP	0813040.XPA
50A	0812050.ZXST	812050ST	0813050.ZXST	813050ST	0813050.XP	813050BP	0813050.XPA







Hi-Amp Type III Circuit Breakers

These high amp circuit breakers are typically used in auxiliary and accessory circuits for trucks, buses, RVs and marine applications. All high amp circuit breakers comply with the SAE J1117 standard for ignition protection and have applications in battery charger systems and DC audio systems.

A)	B0)	(ED	CARDED			
CURRENT Rating (A	MATERIAL CATALOG # #		MATERIAL #	CATALOG #	NEW PACKAGING MATERIAL #	
50A	0185050.X	185050				
60A	0185060.X	185060				
70A	0185070.X	185070				
80A	0185080.X	185080				
100A	0185100.X	185100	0185100.XP	185100BP	0185100.XPA	
120A	0185120.X	185120	0185120.XP	185120BP	0185120.XPA	
150A			0185150.XP	185150BP	0185150.XPA	



Mini Type I Circuit Breakers

Designed to fit in a MINI blade fuse block or panel. Conforms to SAE J553. Cycles or continuously resets until the fault is corrected. Type I circuit breakers are typically used to protect circuits which occasionally experience momentary overloads such as wiper motor and headlamp circuits where a self resetting device is preferred.

A)	BO)	(ED	CARDED			
CURREI RATING	MATERIAL #	CATALOG #	MATERIAL #	CATALOG #	NEW PACKAGING MATERIAL #	
10A			0211010.XP	211010BP	0211010.XPA	
15A	0211015.X	211015	0211015.XP	211015BP	0211015.XPA	
20A	0211020.X	211020	0211020.XP	211020BP	0211020.XPA	
25A	0211025.X	211025	0211025.XP	211025BP	0211025.XPA	
30A	0211030.X	211030	0211030.XP	211030BP	0211030.XPA	





12





MEGA® Bolt-on Fuse

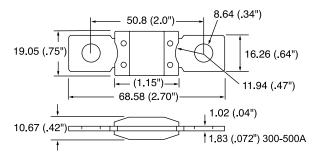
The MEGA® Fuse is designed for high current circuit protection up to 500A with "Diffusion Pill Technology." The MEGA® Fuse also provides time delay characteristics. Designed and patented by Littelfuse, the MEGA® Fuse is ideal for battery and alternator protection application and other heavy gauge cables requiring ultra-high current protection.

MEGA® Fuse

Littelfuse patented device designed for high current protection up to 250 amperes found OEM on Ford, GM and Chrysler vehicles. Slo-Blo® feature eliminates nuisance blowing during temporary, short duration overloads. Commonly used for battery and alternator connections and other heavy gauge cables requiring ultra high current protection.

Voltage Rating Characteristics: 32V AC/DC Slo-Blo

DIMENSIONS



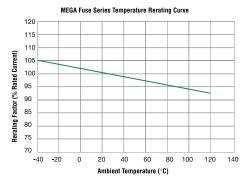


MEGA® FUSE TABLE

13

A)	BOXED 1PC		BOXED 50PC		CARDED		
CURRENT RATING (A)	MATERIAL #	CATALOG #	MATERIAL #	CATALOG #	MATERIAL #	CATALOG #	NEW PACKAGING MATERIAL #
80A	0MEG080.X						0MEG080.XPA
100A	0MEG100.X	MEG100	0MEG100.L	MEG100L	0MEG100.XP	MEG100BP	0MEG100.XPA
125A	0MEG125.X	MEG125	0MEG125.L	MEG125L	0MEG125.XP	MEG125BP	0MEG125.XPA
150A	0MEG150.X	MEG150	0MEG150.L	MEG150L	0MEG150.XP	MEG150BP	0MEG150.XPA
175A	0MEG175.X	MEG175	0MEG175.L	MEG175L	0MEG175.XP	MEG175BP	0MEG175.XPA
200A	0MEG200.X	MEG200	0MEG200.L	MEG200L	0MEG200.XP	MEG200BP	0MEG200.XPA
225A	0MEG225.X	MEG225	0MEG225.L	MEG225L	0MEG225.XP	MEG225BP	0MEG225.XPA
250A	0MEG250.X	MEG250	0MEG250.L	MEG250L	0MEG250.XP	MEG250BP	0MEG250.XPA
300A	0MEG300.X	MEG300	0MEG300.L	MEG300L			
350A	0MEG350.X	MEG350	0MEG350.L	MEG350L			
400A	0MEG400.X	MEG400	0MEG400.L	MEG400L			
450A	0MEG450.X	MEG450	0MEG450.L	MEG450L			
500A	0MEG500.X	MEG500	0MEG500.L	MEG500L			

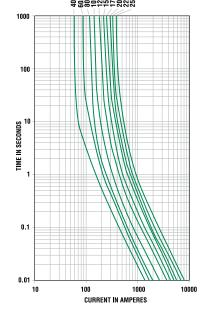
TEMPERATURE RERATING CURVE



TIME-CURRENT CHARACTERISTICS

% of	Opening Time Min / Max (s)			
Rating	40-250	300-500		
75	- / -	14,400 s / -		
100	14,400 s / -	- / -		
135	120 s / 1800 s	- / -		
200	1 s / 15 s	1 s / 15 s		
350	0.300 s / 5 s	0.500 s / 5 s		
600	0.100 s/1 s	- / -		

TIME-CURRENT CHARACTERISTIC CURVES 독종종 환전 환경 했 등



www.littelfuse.com



MIDI[®] Bolt-on Fuse

This MIDI[®] style fuse offers a bolt-on space saving fuse for high current wiring protection and provides time delay characteristics with "Diffusion Pill Technology". The MIDI[®] was designed and patented by Littelfuse.

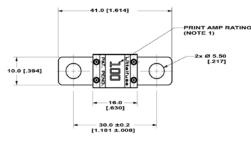


MIDI[®] Fuse

Littelfuse patented device found OEM on Chrysler and BMW. Slo-Blo® feature elimInates nuisance blowing during temporary, short duration overloads.

Voltage Rating Characteristics: 32V AC/DC Slo-Blo®

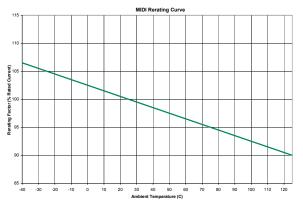
DIMENSIONS



MIDI[®] FUSE TABLE

₽₹	BOXED			
CURRENT RATING (A	MATERIAL #	CATALOG #		
50A	0MID050.X	MID50		
80A	0MID080.X	MID80		

TEMPERATURE RERATING CURVE



ZCASE Single MEGA Fuse

The Single Zcase is a Minimal Footprint Bolt Down Fuse with a wide rating range up to 250A in the same packaging size.



ZCASE Fuse

The Time Current characteristic is similar to the well known Mega Design and can used as full wire protection until 250A. Higher ratings mostly used for typically Starter Fuse application as a protector fuse. The fuse design is optimized for a one bolt connection M6 (125 A - 250 A) or M8 (300 A - 600 A) and can used directly on a battery post or busbar connection. Littlefuse is offering a complete solution for the necessary stud and different busbar connections including some battery clamps. *See your Littlefuse respresentative for higher amperage (300A-600A) solutions.*

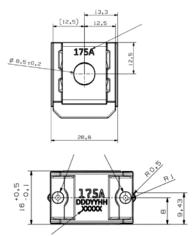
ZCASE FUSE TABLE

A)	BULK	CARDED	
CURRE	MATERIAL #	MATERIAL #	
125A	3298125.Z	ZCAS125.XP	
150A	3298150.Z	ZCAS150.XP	
175A	3298175.Z	ZCAS175.XP	
200A	3298200.Z	ZCAS200.XP	
225A	3298225.Z	ZCAS225.XP	
250A	3298250.Z	ZCAS250.XP	

TIME-CURRENT CHARACTERISTICS

% of	Opening Time Min / Max (s)			
Rating	125A - 250A	300A - 600A		
50	- / -	14,400 /-		
100	14,400 /-	-/-		
135	120 / 1800	-/-		
200	1 / 15	1 / 40		
350	0.300 / 5	0.300 / 5		
500	- / -	0.100 / 1 (only for 500A)		
600	0.100 / 1	0.100 / 1 (except 600A)		

DIMENSIONS



14

15

Fuse Block











ATO® Fuse Block with 1/4" Quick Connect Terminals

Use with ATO[®] fuses up to 15 amps. Available in 5 pole unit with removable clear protective cover. Available in side or bottom positioned 1/4" Q.C. terminal configurations. Unit with bottom Q.C. terminals includes detachable side mounting brackets.

	CARDED			
TERMINAL STYLE	MATERIAL #	CATALOG #	NEW PACKAGING MATERIAL #	
1/4" Q.C. side position	03500417XP	350417BP	03500417XPA	
1/4" Q.C. bottom position (includes mounting brackets)	03500418XP	350418BP	03500418XPA	

MAXI Fuse Single Pole High Amp Block

Use with MAXI fuses up to 60 amps. Safe/easy replacement for hard to replace fusible link wire. Perfect for high amp audio applications. Interlocking block feature permits two pole position installation. Contains screw terminals. Optional dust cover available.

BOXED		CARDED			
MATERIAL #	CATALOG #	MATERIAL # CATALOG #		NEW PACKAGING MATERIAL #	
0MAB0001F	MAB1	0MAB0001XP	MAB1BP	0MAB0001XPA	

MEGA® Fuse Block

Use with MEGA® fuses up to 250 amps. Ideal for battery and alternator connections and other heavy gauge cables requiring ultra high current protection. Includes protective cover. Features interconnecting pins on side of fuse block for secure multiple block configurations. Includes M8 threaded studs and hex nuts with lock washers. Fuse not included.

BOXED						
70-PC PACK 20-PC PACK 10-PC PACK						
MATERIAL #	CATALOG #	MATERIAL #	MATERIAL #			
02980900Z 298900 02980900S 02980900TXN						

MIDI[®] Fuse Block

Use with MIDI[®] fuses up to 100 amps. Includes protective cover. Features interconnecting pins on side of fuse block for secure multiple block configurations. Includes M5 threaded studs and hex nuts with lock washers. Fuse not included.

BOXED					
20-PC PACK 330-PC PACK					
MATERIAL #	CATALOG #				
04980900S	04980900ZXT				

Omni-Blok® Fuseholder

For $1/4" \times 1-1/4"$ glass fuses. Available in one through twelve pole units. Units may be easily broken apart as needed to obtain the desired number of poles. Rated at 20 amps, 300 volts. "354" series is bulk, "OMN" series is carded.

PART NO.	DESC.	PART NO.	DESC.	PART NO.	DESC.
354801-GY	1 Pole	354805-GY	5 Pole	354809-GY	9 Pole
354802-GY	2 Pole	354806-GY	6 Pole	354810-GY	10 Pole
354803-GY	3 Pole	354807-GY	7 Pole	354811-GY	11 Pole
354804-GY	4 Pole	354808-GY	8 Pole	354812-GY	12 Pole

	CARDED					
	MATERIAL #	CATALOG #	NEW PACKAGING MATERIAL #			
2 Pole	00MN0002XP	OMN2	00MN0002XPA			
4 Pole	00MN0004XP	OMN4	00MN0004XPA			

Power Feed



Power Feed



Laminated Base Fuse Block with Screw Terminals

For 1/4" x 1-1/4" glass fuses. Available in one through twelve pole units. Rated at 20 amps, 300 volts.

PART NO.	DESC.	PART NO.	DESC.	PART NO.	DESC.
356001	1 Pole	356005	5 Pole	356009	9 Pole
356002	2 Pole	356006	6 Pole	356010	10 Pole
356003	3 Pole	356007	7 Pole	356011	11 Pole
356004	4 Pole	356008	8 Pole	356012	12 Pole

ATO[®] Add-A-Circuit[™] Kit

Allows easy installation of additional circuits without cutting or splicing. Turns one fuse slot into two while providing protection for both circuits. Maintains new car warranty. Use with ATO[®] Fuses up to 10 amps. Includes ATO 3, 5, 7.5 and 10 amp fuses.

BOXED		CARDED			
MATERIAL #	CATALOG #	MATERIAL #	CATALOG #	NEW PACKAGING MATERIAL #	
0FHA0200Z	FHA200	0FHA0200ZP	FHA200BP	0FHA0200ZPA	

Caution: Fusetaps are not a recommended alternative for adding circuits because they can overstress the terminals in the fuse block. This situation can create a loose fitting fuse, which in turn produces excessive heat, which can cause nuisance blows, even melting of the fuse and fuse block and possibly an expensive repair in the future. When a fusetap is used, in many cases there is no fuse protecting the new circuit, a condition which can also present a hazard.

MINI[®] Add-A-Circuit[™] Kit

Same as ATO® Add-A-Circuit except for use with MINI® Fuses up to 10 amps. Includes MINI 3, 5, 7.5 and 10 amp fuses.

BOXED		CARDED				
MATERIAL #	CATALOG #	MATERIAL #	CATALOG #	NEW PACKAGING MATERIAL #		
0FHM0200Z	FHM200	0FHM0200ZP	FHM200BP	0FHM0200ZPA		

LPMINI[®] Add-A-Circuit[™] Kit

Same as ATO[®] Add-A-Circuit except for use with LPMINI[®] Fuses up to 10 amps. Includes LPMINI 3, 5, 7.5 and 10 amp fuses.

BOXED	CARDED		
MATERIAL #	NEW PACKAGING MATERIAL #		
FHLM0200Z	FHLM0200XPA		

MICRO2[®] Add-A-Circuit[™] Kit

Same as ATO[®] Add-A-Circuit except for use with MICRO2[®] Fuses up to 10 amps. Includes MICRO2 3, 5, 7.5 and 10 amp fuses.

BOXED	CARDED
MATERIAL #	NEW PACKAGING MATERIAL #
FHM20200Z	FHM20200ZPA

Battery Power Feed Kit

Attaches directly to battery terminal. Allows the addition of up to 3 circuits. Includes MINI® Fuse In-line Fuseholder with protective cap. Also can be used as a frame ground. Constructed of durable brass for optimal conductivity.

CARDED					
MATERIAL #	CATALOG #	NEW PACKAGING MATERIAL #			
0BPF0001ZP	BPF1BP	0BPF0001ZPA			

















Fuseholders

MINI® Fuse In-line Fuseholder with Protective Cap

Use with MINI[®] Fuse 2 to 20 amps. Supplied with two 4" wire leads of 14 gauge black wire. Includes protective cover for harsh environment. FHM1BP

MINI® Fuse Heavy Duty In-Line Fuseholder with Protective Cap

Use with MINI® Fuse 25 and 30 amp fuses. Supplied with two 4" wire leads of 12 gauge orange wire. Includes protective cover for harsh environment. FHM2BP

CARDED			SMART GLOW CARDED		
MATERIAL #	CATALOG #	NEW PACKAGING MATERIAL #	MATERIAL #	CATALOG #	NEW PACKAGING MATERIAL #
0FHM0001XP	FHM1BP	0FHM0001XPA	0FHM0001XPGL0	20-1020	0FHM0001XPGLOA
0FHM0002XP	FHM2BP	0FHM0002XPA			

ATO® Fuse In-line Fuseholder with Protective Cap

Use with ATO[®] Fuse 1 to 20 amps. Supplied with two 4" wire leads of 16 gauge black wire. Includes protective cover for harsh environment. FHAC1BP

ATO® Fuse Heavy Duty In-Line Fuseholder with Protective Cap

Use with ATO[®] 25 and 30 amp fuses for air conditioner or other heavy duty applications. Supplied with two 4" wire leads of 12 gauge orange wire. Includes protective cover for harsh environment. FHAC2BP

CARDED					
MATERIAL #	CATALOG #	NEW PACKAGING MATERIAL #			
FHAC0001XP	FHAC1BP	FHAC0001XPA			
FHAC0002XP	FHAC2BP	FHAC0002XPA			

ATO® Fuse In-line Fuseholder

Use with ATO® Fuse 1 to 20 amps. Supplied with two 4" wire leads of 16 gauge black wire. FHA1BP

ATO® Fuse Heavy Duty In-Line Fuseholder

Use with ATO[®] 25 and 30 amp fuses for air conditioner or other heavy duty applications. Supplied with two 4" wire leads of 12 gauge orange wire. FHA2BP, FHA30BP includes 30 amp fuse.

BOXED		CARDED			SMART GLOW CARDED		
MATERIAL #	CATALOG #	MATERIAL #	CATALOG #	NEW PACKAGING MATERIAL #	MATERIAL #	CATALOG #	NEW PACKAGING MATERIAL #
		0FHA0001XP	FHA1BP	0FHA0001XPA	0FHA0001XPGL0	20-1010	0FHA0001XPGLOA
		0FHA0002XP	FHA2BP	0FHA0002XPA			
0FHA0030Z	FHA30	0FHA0030XP	FHA30BP	0FHA0030XPA			

ATO® Fuse In-line Panel Mount Fuseholder

Versatile fuseholder for in-line or snap mount panel applications. Interlock body design allows fuseholders to be snapped together. Use with ATO® Fuse 1 to 20 amps. Supplied with 8" loop of 14 gauge black wire. AFH1BP

ATO® Fuse Heavy Duty In-line Panel Mount Fuseholder

Use with ATO® Fuse 25 and 30 amp fuses. Same as AFH 1 except supplied with 8" loop of 10 gauge orange wire. AFH2BP

CARDED					
MATERIAL #	CATALOG #	NEW PACKAGING MATERIAL #			
0AFH0001XP	AFH1BP	0AFH0001XPA			
0AFH0002XP	AFH2BP	0AFH0002XPA			

MAXI Fuse In-line Fuseholder with Protective Cap

Use with MAXI Fuse up to 60 amps. Supplied with two 6" wire leads of 6 gauge black wire. Includes protective cover for harsh environment and mounting hole for easy firewall installation.

BOXED				
MATERIAL # CATALOG #				
MAHC0001ZXJ	MAH1			



Universal Glass Bayonet Knob In-line Fuseholder

Constructed of tough black thermoset (UL94V0). Includes 3 springs for various fuse sizes and spring-locked, bayonet type knob. Supplied with 15" loop of 14 gauge red wire. Use with Glass SFE 71/2, 9, 14, 20, AGA, AGC, AGW and AGX Fuses up to 20 amps when proper spring is installed.

BOXED			
MATERIAL # CATALOG #			
0FHP0001Z	FHP1		



Universal Glass Twist-Lock In-line Fuseholder

Constructed of weather resistant nylon. Simple "twist-lock" allows easy fuse removal and replacement. Supplied with 8" loop of 14 gauge black wire and one spring. Use with Glass SFE 4, 6, 71/2, 9, 14, 20, AGA, AGC, AGW and AGX Fuses up to 20 amps.

CARDED			
MATERIAL #	CATALOG #	NEW PACKAGING MATERIAL #	
0FNY0001XP	FNY1BP	0FNY0001XPA	



Glass Fuse Heavy Duty 30 Amp In-line Fuseholder

Spring loaded heavy duty glass fuseholder includes AGC 30 amp fuse for GM air conditioner, heater blower motors or other heavy duty applications. Supplied with two 4" wire leads of 12 gauge orange wire. FNY20BP includes 20A AGC Fuse.

CARDED				
MATERIAL #	CATALOG #	NEW PACKAGING MATERIAL #		
0FNY0020XP	FNY20BP	0FNY0020XPA		
0FNY0030XP	FNY30BP	0FNY0030XPA		





Fuseholders • Switches



3AG Shock-Safe Panel Fuseholders

Designed to eliminate the possibility of electrical shock, as defined in IEC standards 65 and 257. Shock-Safe fuseholders feature a low profile body, fingergrip knob and anti-tease feature that eliminates circuit interruption when knob is accidentally depressed.

Voltage Rating: 250V.

Approvals: UL listed and CSA Certified. Recognized under the Components Program of UL.

BOXED	CARDED	VOLTAGE RATING	DESCRIPTION
3453LF8A	3453LF8C	20A	with 1/4" straight NEMA/DIN Quick Connect Terminal
3453LF2A	3453LF2C	20A	with 3/16" straight dual purpose solder terminal





Anti-Theft Battery Master Switch

- Available in two versions, Fused and Detachable.
- Fused version maintains current to all electrical circuits such as the alarm, onboard computer, central locking system and radio memory
- presets. • Detachable version features a special
- disconnect that allows the battery to easily be removed for anti-theft protection. Perfect for seasonal storage needs or easy off vehicle battery charging for Autos, Motorcycles, RV's, Boats, etc.
- Generate sales with the lowest cost antitheft devices available on the market today.

- A simple turn of the knob isolates the battery and renders the vehicle unstartable.
- Makes anti-theft protection affordable when compared to expensive alarm systems.
- Eliminates complicated installation no special electrical or mechanical expertise required.
- Fits all standard Top Mount Post batteries. Can be used with Side Mount Post batteries by using a Top Mount Adapter Post (not included).
- Works on 12 to 24 volt systems up to 135 amperes.

CARDED			
MATERIAL #	RIAL # CATALOG # NEW PACKAGING MATERIAL #		DESCRIPTION
0ATD0200XBP	ATD200BP	0ATD0200XBPA	Anti-theft Battery Master Swtich – Detachable
0ATD0300ZBP	ATD300BP	0ATD0300ZBPA	Anti-theft Battery Master Switch – Fused

19

Pullers / Testers • Fusible Links



097019

Fuse Tester and Puller

Conveniently and easily tests ATO[®] and MINI[®] blade fuses either in or out of the fuse block, with or without vehicle battery power. Indicator light on tester glows bright green when fuse is good. Fuse puller end allows for easy fuse removal and replacement. 24V maximum.

Fuse Pullers

Fuse puller allows for easy fuse removal and replacement.

BOXI	ED	CARDED		D	
MATERIAL #	CATALOG #	MATERIAL #	CATALOG #	NEW PACKAGING MATERIAL #	DESCRIPTION
00970019X	097019	00970019XP	097019BP	00970019XPA	For ATO® & MINI® Fuses
00970023Z	097023	00970023XP	097023BP	00970023XPA	Tri-Puller [™] – for Glass Fuses, Ceramic Type Fuses, ATO® and MINI® Blade Fuses
00970026N	097026	00970026XP	097026BP	00970026XPA	For MAXI Blade Fuses
		00970035XP		00970035XPA	
00970038Z	097038	00970038XP		00970038XPA	For ATO® and MINI® Fuses
		00970053XP		00970053XPA	For JCASE [®] Fuses
00970025N				00970025XPA	For Micro2 / Micro3 Fuses
00970054N				00970054XPA	For MCase Fuses



097038

CNL/CNN Fuse

097023

007026



Fusible Links

CNL / CNN Fuses

CNL fast-acting and CNN very fastacting fuses are recommended for use on battery operated lift trucks and other low voltage battery operated equipment. Part No. example: CNN 700.

Voltage Rating: CNL: 32V DC CNN: 48V DC, 75V AC Interrupting Rating: 2,500 amperes Ampere Range: 10-800 degrees Maximum Torque: 90 lbs.

MATERIAL #	CATALOG #	MATERIAL #	CATALOG #
0CNL035.V	CNL035	0CNN010.V	CNN010
0CNL040.V	CNL040	0CNN035.V	CNN035
0CNL050.V	CNL050	0CNN040.V	CNN040
0CNL060.V	CNL060	0CNN050.V	CNN050
0CNL080.V	CNL080	0CNN060.V	CNN060
0CNL100.V	CNL100	0CNN080.V	CNN080
0CNL125.V	CNL125	0CNN090.V	CNN090
0CNL150.V	CNL150	0CNN100.V	CNN100
0CNL175.V	CNL175	0CNN125.V	CNN125
0CNL200.V	CNL200	0CNN150.V	CNN150
0CNL250.V	CNL250	0CNN175.V	CNN175
0CNL275.V	CNL275	0CNN200.V	CNN200
0CNL300.V	CNL300	0CNN225.V	CNN225
0CNL325.V	CNL325	0CNN250.V	CNN250
0CNL350.V	CNL350	0CNN275.V	CNN275
0CNL400.V	CNL400	0CNN300.V	CNN300
0CNL500.V	CNL500	0CNN325.V	CNN325
		0CNN350.V	CNN350
		0CNN400.V	CNN400
		0CNN500.V	CNN500
		0CNN600.V	CNN600
		0CNN700.V	CNN700
		0CNN800.V	CNN800



Original equipment replacement fusible link bar for Honda Civics. Available in 45, 55 and 65 amp fuse bars. Carded merchandise only available in 3 piece assortment 094413.

Fusible Links

Original equipment replacement fusible link bar. Available in 30, 50, 80 and 100 amp fuse bars.

	CARDED		
MATERIAL #	CATALOG NEW PACKAGING # MATERIAL#		DESCRIPTION
00940413ZP	094413	00940413ZPA	ASST Honda Fusible Link Assortment
0FLC014.XP	FLC14BP	0FLC014.XPA	Fusible Link 14 AWG
0FLW014.XP	FLW14BP	0FLW014.XPA	Fusible Link 14 AWG with Terminals
0FLW016.XP	FLW16BP	0FLW016.XPA	Fusible Link 16 AWG with Terminals







Commercial Assortments

Littelfuse Assortments cover all of the professional technician's circuit protection needs. Littelfuse offers the most comprehensive circuit protection kits on the market today addressing the needs of the Professional Service Center and Road Service Operation with genuine Littelfuse OEM fuses. Littelfuse Commercial Assortments are designed for the professional installer who needs a larger quantity and variety of fuses at the point of installation. Assortments are packaged in tough plastic storage containers perfect for the parts drawer, tool box, under counter or road service vehicle.

ATO® Fuse 80 Piece Commercial Assortment	MICRO2™ Fuse 70 Piece Commercial Assortment
MATERIAL # CATALOG # CONTENT	MATERIAL # CATALOG # CONTENT
MATERIAL# CATALOG # CONTENT 00940409Z 094409 (10) ATO 3 (10) ATO 5 (10) ATO 7.5 (10) ATO 10 (10) ATO 15 (10) ATO 20 (10) ATO 25 (10) ATO 30	Open Open <th< td=""></th<>
ATO® / MINI® Fuse 80 Piece Commercial Assortment	MICRO2 TM , MICRO3 TM , MCASE [®] Fuse 135 Piece Commercial Assortment
MATERIAL # CATALOG # CONTENT 00940422Z 094422 094422 (10) ATO 15 (10) ATO 20 (10) ATO 25 (10) ATO 30 (10) MINI 20 (10) MINI 25 (10) MINI 25 (10) MINI 30 (1) Puller	MATERIAL # CATALOG # CONTENT OB 00940570ZXA 00940570 (10) MICR02, MICR03 5 (10) MICR0 30 (10) MICR02, MICR03 7.5 (5) MCASE 15 (10) MICR02, MICR03 10 (5) MCASE 20 (10) MICR02, MICR03 15 (5) MCASE 25 (10) MICR0 20 (5) MCASE 30 (10) MICR0 25 (5) MCASE 40
MINI® Fuse 80 Piece Commercial Assortment	MCASE® Fuse 80 Piece Commercial Assortment
MATERIAL # CATALOG # CONTENT	MATERIAL# CATALOG# CONTENT
00940551Z 094551 (10) MINI 3 (10) MINI 5 (10) MINI 7.5 (10) MINI 10 (10) MINI 15 (10) MINI 20 (10) MINI 25 (10) MINI 30	MATERIAL# CATALOG # CONTENT 00940565ZXA 00940565 (10) MCASE 20 (10) MCASE 25 (10) MCASE 30 (10) MCASE 40
Low Profile MINI® Fuse 80 Piece Commercial Assortment	
MATERIAL # CATALOG # CONTENT 응	

00940552Z

S

094552

(10) LPMINI 10 (10) LPMINI 15 (10) LPMINI 20

(10) LPMINI 25 (10) LPMINI 30









₿	MATERIAL #	CATALOG #	CONTENT
CARDI	00940553Z	094553	(4) LPJCASE 20 (4) LPJCASE 30 (4) LPJCASE 40 (1) LPJCASE 50 (1) LPJCASE 60 (1) PULLER





It glows when it blows.



Smart Glow ATO® Blade Fuse 80 Piece Commercial Assortment



Smart Glow MINI® Blade Fuse 80 Piece Commercial Assortment

CONTENT ATO 3 (10) ATO 5 (10) ATO 7.5 ATO 10 (10) ATO 15 (10) ATO 20

ATO 25 (10) ATO 30

B	MATERIAL #	NEW PACKAGING MATERIAL #	CONTENT	B	MATERIAL #	NEW PACKAGING MATERIAL #	
CARDED	00940509ZXGLO	00940509ZXGLOA	(10) ATO 3 (10) ATO 5 (10) ATO 7.5 (10) ATO 10 (10) ATO 15 (10) ATO 20 (10) ATO 25 (10) ATO 30	CARDE	00940510ZXGLO	00940510ZXGLOA	(10) A (10) A (10) A

Caddys

Professional Fuse Caddy

Provides a complete assortment designed to meet the professional installer's on-the-road fuse needs. Contains 180 of the most popular fuses and installation tools (includes ATO®/MINI® Tester/ Puller) needed to service passenger cars and light trucks, heavy and medium trucks and buses.

Comes in compact handy storage box perfect for the on-the-road vehicle.

	MATERIAL #	CATALOG #	NEW PACKAGING MATERIAL #	CONTENT
CARDED	00940396Z	094396	00940396ZXA	(5) ATO 3 (5) ATO 5 (5) ATO7.5 (10) ATO 10 (15) ATO 15 (15) ATO 20 (10) ATO 25 (15) ATO 30 (5) MIN 2 (5) MIN 3 (5) MIN 4 (5) MIN 5 5) MIN 7.5 (5) MIN 10 (5) MIN 15 (5) MIN 20 (5) MIN 25 (5) MIN 30 (5) AGC 5 (5) AGC 10 (5) AGC 15 (5) AGC 20 (5) AGC 25 (5) AGC 30 (5) SFE 14 (5) SFE20 (5) SFE 30 (1) MAX 20 (1) MAX 30 (1) MAX 40 (1) MAX 50 (1) MAX 60 (1) Fuse Tester and Puller (1) Tri-puller [™] (1) MAXI Fuse Puller





Glass Module

Littelfuse

MATERIAL #			CATAL	DG #
0RB0X005Z		0RB0X005ZXA RB0		X5
0AGC001.V		AGC GLASS BOX 1	A	10
0AGC002.V		AGC GLASS BOX 2	2A	10
0AGC003.V		AGC GLASS BOX 3	3A	10
0AGC004.V		AGC GLASS BOX 4	ΙA	10
0AGC005.V		AGC GLASS BOX 5	δA	10
0AGC006.V		AGC GLASS BOX 6	6A	10
0AGC007.5V		AGC GLASS BOX 7.	5A	10
0AGC010.V	0AGC010.V		AGC GLASS BOX 10A	
0AGC015.V		AGC GLASS BOX 15A		10
0AGC020.V		AGC GLASS BOX 20A		10
0AGC025.V		AGC GLASS BOX 25A		10
0AGC030.V		AGC GLASS BOX 30A		10
0AGW030.V		AGW GLASS BOX 30A		10
0AGX030.V		AGX GLASS BOX 30A		10
0SFE004.V		SFE GLASS BOX 4A		10
0SFE009.V	0SFE009.V		SFE GLASS BOX 9A	
0SFE014.V	I.V SFE GLASS BOX 14A		4A	10
0SFE020.V		SFE GLASS BOX 20A		10
0SFE030.V		SFE GLASS BOX 30A		10
		Puller Tester		1

Micro2, Micro3, MCase®, LPJCASE Module

MATERIAL #		CATAL	DG #
0RB0X006Z	0RB0X006ZXA	RBO	K6
MIC2005.V	MICRO2 Fuse 5/	4	10
MIC207.5V	MICRO2 Fuse 7.5	iΑ	10
MIC2010.V	MICRO2 Fuse 10	A	10
MIC2015.V	MICRO2 Fuse 15	A	10
MIC2020.V	MICRO2 Fuse 20	A	10
MIC2025.V	MICRO2 Fuse 25	A	10
MIC3005.V	MICRO3 Fuse 5/	4	10
MIC307.5V	MICR03 Fuse 7.5A		10
MIC3010.V	MICR03 Fuse 10A		10
MCAS020.V	MCASE Fuse 20A		10
MCAS025.V	MCASE Fuse 25	A	10
MCAS030.V	MCASE Fuse 30	A	10
MCAS040.V	MCASE Fuse 40	A	10
LJCA020.V	LOW PROFILE JCAS	E 20A	10
LJCA025.V	LOW PROFILE JCASE 25A		10
LJCA030.V	LOW PROFILE JCASE 30A		10
LJCA040.V	LOW PROFILE JCASE 40A		10
LJCA050.V	LOW PROFILE JCAS	E 50A	10
LJCA060.V	LOW PROFILE JCAS	E 60A	10

KIT Professional Installer Case

MATERIAL #		CATALOG #
OREDOBOXZ	OREDOBOXZXA	REDBOX

Low Profile MINI® Module

MATERIAL #			CATAL	0G #
0RB0X001Z		0RB0X001ZXA	RBO	X1
LMIN005.V	5	A LOW PROFILE MINI	FUSE	5
LMIN07.5V	7.	5A LOW PROFILE MINI	FUSE	10
LMIN010.V	10	A LOW PROFILE MINI	FUSE	10
LMIN015.V	15	A LOW PROFILE MINI	FUSE	10
LMIN020.V	20	A LOW PROFILE MINI	FUSE	5
LMIN025.V	25	A LOW PROFILE MINI	FUSE	5
LMIN030.V	30	A LOW PROFILE MINI	FUSE	10
00970038Z	A	TO/MINI PULLER (WH	IITE)	1

Blade Fuse Module

MATERIAL #		CATALOG #	MATER
0RB0X003Z	0RB0X003ZXA	RB0X3	ORBOX
0AT0005.V	ATO BLADE FUSE BOX 5	A 10	0PAL02
0AT007.5V	ATO BLADE FUSE BOX 7.5	5A 10	0PAL03
0AT0010.V	ATO BLADE FUSE BOX 10	A 25	0PAL04
0AT0015.V	ATO BLADE FUSE BOX 15	A 25	0PAL05
0AT0020.V	ATO BLADE FUSE BOX 20	A 25	0PAL06
0AT0025.V	ATO BLADE FUSE BOX 25	A 25	0PAL13
0AT0030.V	ATO BLADE FUSE BOX 30	A 25	0PAL16
0AT0040.V	ATO BLADE FUSE BOX 40	A 10	0PAL18
0MIN005.V	MINI BLADE FUSE BOX 5	A 10	0PAL11
0MIN07.5V	MINI BLADE FUSE BOX 7.	5A 10	0PAL11
0MIN010.V	MINI BLADE FUSE BOX 10	DA 20	0PAL23
0MIN015.V	MINI BLADE FUSE BOX 1	5A 20	0PAL24
0MIN020.V	MINI BLADE FUSE BOX 20A		0PAL25
0MIN025.V	MINI BLADE FUSE BOX 25A		0PAL26
0MIN030.V	MINI BLADE FUSE BOX 30A		0PAL27
0MAX020.V	MAXI BLADE BOX 20A		0PAL28
0MAX030.V	MAXI BLADE BOX 30A		0PAL21
0MAX040.V	MAXI BLADE BOX 40A	2	0PAL21
0MAX050.V	MAXI BLADE BOX 50A	2	0PAL33
0MAX060.V	MAXI BLADE BOX 60A	2	0PAL34
0MAX070.V	MAXI BLADE BOX 70A	1	0PAL43
0MAX080.V	MAXI BLADE BOX 80A	1	0PAL44
00970019X	FUSE TESTER AND PULLER BOX		0PAL45
00970038Z	ATO/MINI PULLER (WHITE)		0PAL48
00970026N	MAXIFUSE PULLER BOX		0PAL41
FHAC0002Z	ATO HD INLINE FUSEHOLDER BOX		0PAL52
0FHM0002Z	MINI HD INLINE FUSEHOLDE	R BOX 1	0PAL53

Red Box

Designed by Littelfuse[®], it features the exact OEM parts used for the glass, ATO[®], MINI[®], MAXI, PAL, JCase[®] and the new low profile MINI[®] fuses installed on over 98% of the cars, vans, light trucks and SUV's on the road today. All come packed inside one compact, portable, organized carrying case. With Red Box[™] your days of wasting valuable shelf space on redundant part numbers is over. Over 500 fuses inside Red Box[™] meet over 98% of the market's circuit protection needs, giving you more coverage and more profit with a lot less inventory.

KIT Professional Installer Case (no Glass)

MATERIAL #		CATALOG #
OREDOBOXZXNG	OREDOBOXZXNGA	REDBOXNG

JCase[®] Module

MATERIAL #		CATALOG #
0RB0X002Z	0RB0X002ZXA	RB0X2
JCAS020.V	JCASE 32V S/B BOX 20	A 2
JCAS030.V	JCASE 32V S/B BOX 30	A 2
JCAS040.V	JCASE 32V S/B BOX 40	A 2
JCAS050.V	JCASE 32V S/B BOX 50	A 2
JCAS060.V	JCASE 32V S/B BOX 60	A 2
00970053Z	JCASE PULLER	1

PAL Module

AL	0G #	MATERIAL #		CATALOG #
30	X3	0RBOX004Z	0RB0X004ZXA	RB0X4
	10	0PAL020.X FEMALE TERM BOX 20A		1
	10	0PAL030.X	FEMALE TERM BOX 30A	\ 1
	25	0PAL040.X	FEMALE TERM BOX 40A	\ 1
	25	0PAL050.X	FEMALE TERM BOX 50A	\ 1
	25	0PAL060.X	FEMALE TERM BOX 60A	\ 1
	25	0PAL130.X	STRAIGHT MALE TERM BOX	(30A 1
	25	0PAL160.X	STRAIGHT MALE TERM BOX	(60A 1
	10	0PAL180.X	STRAIGHT MALE TERM BOX	(80A 1
	10	0PAL1100.X	STRAIGHT MALE TERM BOX	100A 1
	10	0PAL1120.X	STRAIGHT MALE TERM BOX	120A 1
	20	0PAL230.X	13/16" BENT MALE TERM BOX 30A	
	20	0PAL240.X	13/16" BENT MALE TERM BOX 40A	
	20	0PAL250.X	13/16" BENT MALE TERM BOX 50A	
	10	0PAL260.X	13/16" BENT MALE TERM BOX 60A	
	10	0PAL270.X	13/16" BENT MALE TERM BO	X 70A 1
	2	0PAL280.X	13/16" BENT MALE TERM BO	X 80A 1
	2	0PAL2100.X	13/16" BENT MALE TERM BOX	(100A 1
	2	0PAL2120.X	13/16" BENT MALE TERM BOX	(120A 1
	2	0PAL330.X	MINI FEMALE TERM BOX	30A 1
	2	0PAL340.X	MINI FEMALE TERM BOX	40A 1
	1	0PAL430.X	9/16" BENT MALE TERM BOX	(30A 1
	1	0PAL440.X	9/16" BENT MALE TERM BOX	(40A 1
	1	0PAL450.X	9/16" BENT MALE TERM BOX	(50A 1
	1	0PAL480.X	0.X 9/16" BENT MALE TERM BOX 80A	
	1	0PAL4100.X	9/16" BENT MALE TERM BOX 100A	
	1	0PAL525.X	LOCKING FEMALE TERM BOX 25A	
(1	0PAL530.X	LOCKING FEMALE TERM BO	X 30A 1



Value Pack Kits

The Littlefuse Value Packs contain a complete assortment of OEM fuses. Value Packs give you the tools for the protection you need — when and where you need it! The Ultimate fuse kit for home and shop comes in a clear plastic, reusable package.

MATERIAL #	CATALOG #	NEW PACKAGING MATERIAL #	DESCRIPTION
00940400Z	094400	00940400ZXA	ATO [®] Super Value Pack 40
00940462Z	094462	00940462ZXA	MINI® Super Value Pack 40
00940475Z	094475	00940475ZXA	ATO® , MINI®, MAXI Super Value Pack 21
00940550Z	094550	00940550ZXA	MINI®/JCASE® Super Value Pack
00940554Z		00940554ZXA	Low Profile MINI® / Low Profile JCASE® Super Value Pack 30
		00940557ZXA	AGC Glass Super Value Pack 40





Fuse Assortment Kits

Littelfuse assortments contain a variety of a type of fuse for your specific needs.

MATERIAL #	CATALOG #	NEW PACKAGING MATERIAL #	DESCRIPTION	CONTENTS
00940133ZP	094133	00940133ZPA	European Fuse Assortment	2 each: GBC 8A, 16A Fuses & 1 each: GBC 25 A
00940134ZP	094134	00940134ZPA	British Fuse Assortment	1 each: AGC 7.5A, 15A, 20A (SFE 20) 1 each: 03000128M Amp Fuses
00940135ZP	094135	00940135ZPA	Japanese Fuse Assortment	1 each: AGC 5A, 10A, 15A, 20A (SFE 20), 30A Fuses
00940301ZP	094301	00940301ZPA	Japanese ATO Fuse Assortment	1 each: ATO 5A, 7.5A, 10A, 15A, 20A Fuses
00940154ZP	094154	00940154ZPA	American Fuse Assortment	1 each: AGC 10A, 15A, 30A & 1 each: SFE 9A, 14A, 20A Fuses
00940189ZP	094189	00940189ZPA	Cellular Fuse Assortment	1 each: AGC 1.5A, 3A Fuses & 3 each: AGC 2A Fuses
00940408ZP	094408	00940408ZPA	Computer Fuse Assortment	1 each: AGC .5A Fuses & 2 each: AGC 1A, 2A Fuses
00940412ZP	094412	00940412ZPA	Electric Fence Assortment	5 each: AGC 1A Fuses
00940202ZP	094202	00940202ZPA	ATO Fuse Assortment 6pc	1 each: ATO 5A, 10A, 15A, 20A, 25A, 30A Fuses
00940416Z	094416	00940416ZPA	ATO Fuse Assortment	1 each: ATO 10A, 15A, 20A, 25A, 30A Fuses
00940362ZP	094362	00940362ZPA	Mini Fuse Assortment	1 each: MINI 3A, 5A, 7.5A, 10A, 15A, 20A, 25A, 30A
00940500Z	094500	00940500ZPA	Mini Fuse Assortment	1 each: MINI 10A, 15A, 20A, 25A, 30A Fuses
00940506ZP	094506	00940506ZPA	Low Profile Mini Fuse Assortment	1 each: LMIN 7.5A, 10A, 15A, 20A, 25A, 30A Fuses
0AGA0001ZP	AGA1ZP	0AGA0001ZPA	AGA Glass Fuse Assortment	1 each: AGA 1A, 2A, 3A, 5A, 7.5A, 10A, 15A, 20A, 25A, 30A Fuses
0AGC0001ZP	AGC1ZP	0AGC0001ZPA	AGC Glass Fuse Assortment	1 each: AGC 1A, 2A, 2.5A, 3A, 4A, 5A, 6A, 7.5A, 8A, 10A, 15A, 20A, 25A, 30A, 35A Fuses
DAGW0001ZP	AGW1ZP	0AGW0001ZPA	AGW/AGX Glass Fuse Assortment	1 each: AGW 3A, 4A, 5A, 15A, 20A, 30A Fuses 1 each: AGX 3A, 20A, 25A, 30A Fuses
0SFE0001ZP	SFE1ZP	0SFE0001ZPA	SFE Glass Fuse Assortment	1 each: SFE 4A, 6A, 7.5A, 9A Fuses & 2 each: 14A, 20A, 30A Fuses
		00940558ZPA	Micro2 Fuse Assortment	1 each: Micro2 5A, 10A, 15A, 20A, 25A Fuses
		00940559ZPA	MCase Fuse Assortment	1 each: 15A, 20A, 25A, 30A, 40A Fuses

Smart Glow

MATERIAL #	CATALOG #	NEW PACKAGING MATERIAL #	DESCRIPTION	
00940202ZPGL0	10-1008	00940202ZPGLOA	ATO SmartGlow Assortment 5 PK	1 each: ATO 10A, 15A, 20A, 25A, 30A Fuses
00940362ZPGL0	11-1008	00940362ZPGLOA	Mini SmartGlow Assortment 5 PK	1 each: MINI 10A, 15A, 20A, 25A, 30A Fuses
00940400ZGL0	14-0000	00940400ZXGLOA	ATO SmartGlow Assortment 42 PK	7 each: ATO GLO 5A, 10A, 15A, 20A, 25A, 30A Fuses
00940462ZGL0	15-0000	00940462ZGLOA	Mini SmartGlow Assortment 36 PK	6 each: MINI GLO 5A, 10A, 15A, 20A, 25A, 30A Fuses
00940555ZPGL0		00940555ZPGLOA	ATO SmartGlow Assortment 5 PK w/ Flashlight	1 each: ATO GLO 10A, 15A, 20A, 25A, 30A Fuses & (1) MINI Keychain LED Flashlight
00940556ZPDSGL0	094556DSGL0	00940556ZPDSGLOA	Mini SmartGlow Assortment 5 PK Display Strip	1 each: Perforated Display Strip, S Hook 1 each: MINI GLO 10A, 15A, 20A, 25A, 30A Fuses & (1) MINI Keychain LED Flashlight
00940556ZPGL0	094556	00940556ZPGLOA	Mini SmartGlow Assortment 5 PK w/ Flashlight	1 each: MINI GLO 10A, 15A, 20A, 25A, 30A Fuses & (1) MINI Keychain LED Flashlight
0AGC0001ZPGL0	16-1008	0AGC0001ZPGL0A	AGC Glass Assortment 5 PK	1 each: AGC 5A, 10A, 15A, 20A, 30A Fuses
0SFE0001ZPGL0		0SFE0001ZPGLOA	SFE Glass SmartGlow Fuse Assortment 5 PK	1 each: SFE 7.5A, 9A, 14A & 2 each: 20A Fuses



Modular Rack Systems

The new MRS Modular Rack System is a flexible offering of fuses that can ordered based on your needs. Each rack is sold individually and can be locked together to sit on a counter, or wall mounted. They are also available as a complete kit. Size charts, and color identification charts are included to serve as a guide for easy identification and replacement.

	ALTOURS MISES	

0MRS0001ZXA	0MRS0002ZXA
ATO:	MINI/MAXI:
(5) AT01	(5) MIN2
(5) AT02	(5) MIN3
(5) AT03	(5) MIN4
(5) AT04	(10) MIN5
(10) AT05	(10) MIN7.5
(10) AT07.5	(15) MIN10
(15) AT010	(20) MIN15
(15) AT015	(20) MIN20
(20) AT020	(15) MIN25
(10) AT025	(15) MIN30
(15) AT030	(2) MAX20
(5) ATO40	(3) MAX30
	(2) MAX40
	(2) MAX50
	(3) MAX60

(5) AGC1	(5) AGW20
(5) AGC2	(10) SFE4
(10) AGC3	(10) SFE7.5
(5) AGC5	(10) SFE9
(5) AGC7.5	(10) SFE14
(10) AGC10	(30) SFE20
(20) AGC15	(10) SFE30
(20) AGC20	(10) GBC8
(10) AGC25	(10) GBC16
(30) AGC30	(10) GBC25
(5) AGW15	
	-

0MRS0003ZXA

GLASS/CERAMIC:

0MRS0004ZXA PAL/MEGA: (2) PAL20 (4) PAL30 (3) PAL40

(3) PAL50
(2) PAL60
(1) PAL130
(2) PAL160
(3) PAL180
(2) PAL1100
(2) MEG 175

(1) PAL340
(1) PAL430
(1) PAL440
(1) PAL450
(1) PAL480
(1) PAL4100
(1) PAL525
(1) PAL530
(1) JCAS40
(1) JCAS50
(1) JCAS60

0MRS0005ZXA

PAL/JCASE:

OMRS0006ZXA ATO/MINI ASST'S:

(12) 094202B (12) 094362B

0MRS0009ZXA MICR02/MICR03/MCASE:

MIC2 5	MIC3 7.5
MIC2 7.5	MIC3 10
MIC2 10	MIC3 15
MIC2 15	MCAS 15
MIC2 20	MCAS 20
MIC2 25	MCAS 25
MIC2 30A	MCAS 30
MIC3 5	MCAS 40







MODULAR RACK TABLE

BOXED		Dr	CODIDTION	CONTENTS						
MATERIAL #	CATALOG #	Ut	SCRIPTION	CONTENTS						
0MRS0200Z	MRS200	ATO [®] -MINI [®] -Maxi Modul	ar Rack System	MRS Racks 1 & 2 (Assembled)						
0MRS0200ZXE	MRS200E	EMPTY ATO®-MINI®-Max	i Modular Rack System	MRS Rack with ATO®-MINI®-Maxi graphics (only)						
0MRS0200ZXMA	MRS200MA	Marine Fuse Modular Rad	ck System	MRS Rack with ATO®-MINI®-Maxi -Glass graphics (only)						
0MRS0300Z	MRS300	ATO®-MINI®-Maxi-Glass	Modular Rack System MRS Racks 1, 2 & 3 (Assembled)							
0MRS0300ZXE	MRS300E	EMPTY ATO®-MINI®-Max	xi-Glass Modular Rack System Empty MRS Rack with "Glass" header (only)							
CARDE	D	NEW PACKAGING		PEODIFICN						
MATERIAL #	CATALOG #	MATERIAL #		DESCRIPTION						
0MRS0001Z	MRS1	0MRS0001ZXA	ATO® Modular Rack System							
0MRS0002Z	MRS2	0MRS0002ZXA		MINI®-Maxi Modular Rack System						
0MRS0003Z	MRS3	0MRS0003ZXA		Glass Modular Rack System						
0MRS0003ZXE	MRS3E	0MRS0003EZXA		Empty Glass Modular Rack System						
0MRS0004Z	MRS4	0MRS0004ZXA		PAL-Mega Modular Rack System						
0MRS0005Z	MRS5	0MRS0005ZXA	PAL-JCASE® Modular Rack System							
0MRS0006Z	MRS6	0MRS0006ZXA		ATO®-MINI® Modular Rack System						
0MRS0007Z	MRS7	0MRS0007ZXA	Modu	ılar Rack System Complete (MRS 1, 2, 3, 4, 5 & 6)						
0MRS0009ZXA	MRS9	0MRS0009ZXA	ACS Micro2/Micro3/MCase Modular Rack System							

Emergency Kits

Available in OEM ATO® and MINI® fuse versions.

The Littelfuse Emergency Diagnostic Fuse Kits are ideal for the glove box or trunk offering instant protection in the garage or on the road.

Packaging designed to generate impulse sales. Contains the most popular amperages.

Includes roadside tester/puller that tests, removes and installs fuses. Has its own power source that allows it to operate with or without voltage to a maximum of 24 volts.

MATERIAL #	CATALOG #	NEW PACKAGING MATERIAL #	DESCRIPTION	CONTENTS
00940362ZXA	094362B	00940362ZXAA	MINI [®] Emergency Kit	1 each: MINI 3A, 5A, 7.5A, 10A, 15A, 20A, 25A, 30A Fuses
00940363ZP	094363	00940363ZPA	MINI [®] Emergency Fuse Kit	1 each: MINI 3A, 5A, 7.5A, 10A, 15A, 20A, 25A, 30A Fuses (1) Puller
00940365ZP	094365	00940365ZPA	Motorcycle Glass Emergency Kit	1 each: AGX 5A, 10A, 15A, 20A Fuses 2 each: AGX 8A Fuses (1) Puller
00940366ZP	094366	00940366ZPA	Motorcycle ATO® Emergency Kit	1 each: ATO 5A, 7.5A, 10A, 15A, 20A Fuses (1) Puller
00940367ZP	094367	00940367ZPA	American Glass Emergency Kit	1 each: SFE 9A, 14A, 20A 1 each: AGC 5A, 15A, 30A Fuses (1) Puller
00940368ZP	094368	00940368ZPA	European GBC Emergency Kit	1 each: GBC 5A, 16A, 25A Fuses 2 each: GBC 8A Fuses (1) Puller
00940369ZP	094369	00940369ZPA	Japanese Glass Emergency Kit	1 each: AGC 5A, 10A, 15A, 20A, 30A Fuses (1) Puller
00940370ZP	094370	094370 00940370ZPA ATO® Emergency Kit 1 each: ATO 5A, 10A, 15A, 20		1 each: ATO 5A, 10A, 15A, 20A, 25A, 30A Fuses (1) Puller
00940418ZP	094418	00940418ZPA	ATO [®] Emergency Diagnostic Kit	1 each: ATO 5A, 10A, 15A, 20A, 25A, 30A Fuses (1) ATO Puller
00940419ZP	094419	00940419ZPA	Glass Emergency Fuse Kit	1 each: AGC 7.5, 15A, 20A, 25A, 30A (1) Glass Puller
00940461ZP	094461	00940461ZPA	MINI [®] Emergency Diagnostic Kit	1 each: MINI 3A, 4A, 7.5A, 10A, 15A, 20A, 25A, 30A Fuses (1) ATO/MINI Tester/Puller
00940479ZP	479ZP 094479 00940479ZPA ATO®/MINI® Emergency Diagnostic Kit 1 each: ATO 5A, 10A, 15A, 20A, 25A, 30A 1 each: MINI 3A, 5A, 7 25A, 30A Fuses (1) Puller		1 each: ATO 5A, 10A, 15A, 20A, 25A, 30A 1 each: MINI 3A, 5A, 7.5A, 10A, 15A, 20A, 25A, 30A Fuses (1) Puller	
		00940561ZPA	OEM Emergency Kit - GM	1 each: MINI 7.5A, 25A, 30A 1 each: LP MINI 10A, 15A 1 each: JCASE 20A, 30A, 40A, 50A 1 each: LPJCASE 30A, 40A, 2 each: MINI 20A 3 each: MINI 10A, 15A
		00940562ZPA	OEM Emergency Kit - Ford	1 each: MINI 7.5A, 25A, 30A 1 each: LP MINI 10A, 15A 1 each: JCASE 20A, 30A, 40A, 50A 1 each: LPJCASE 30A, 40A, 2 each: MINI 20A 3 each: MINI 10A, 15A
		00940563ZPA	OEM Emergency Kit - Chrysler/Dodge/Jeep	1 each: MINI 7.5A, 25A, 30A 1 each: JCASE 20A, 30A, 40A, 50A 2 each: MINI 20A 3 each: MINI 10A, 15A





22







OEM SYMBOL

Prominent on package assures consumers of quality and actual OE replacement.

COLOR CODED

for easier stocking and consumer selection.

Planogram

We developed the next generation of Retail Circuit Protection. You now can fit more product in the same planogram space — 36% more.

MORE SPACE

for higher margin kits and assortments.

OVER 70% GREATER PROFIT POTENTIAL per square foot with additional SKU's

DOUBLE PLANOGRAM PERFORMANCE 100% increase in retail dollar sales per square foot

INCREASE MARKET COVERAGE with high amp JCASE, MAXI and PAL Auto Link fuses

RECLOSABLE

Keeps key marketing data with package until completely consumed.

MULTI-LINGUAL

One SKU covers US, Canadian, German and Latin American markets.

MATERIAL#	CATALOG #	NEW PACKAGING MATERIAL #	DESCRIPTION
00940477Z	094477	00940477ZXA	Our 87 SKU, 510-piece pre-pack Plan-O-Gram includes full blade-fuse coverage, as well as expanded coverage into newer parts such as Low-Profile MINI, Low-Profile JCASE, and Emergency Kits. Includes blade fuses, circuit breakers, Assortment and Emergency kits, fuse holders and fuse tester/pullers. Measures approximately 36"x36".
00940478Z	094478	00940478ZXA	Our 103 SKU, 625-piece pre-pack Plan-O-Gram is our largest retail assortment featuring multiple facings of the most popular items. This assortment expands your line coverage to fill the needs of your DIY and professional dealer/installer customers as well. Measures approximately 48"x32".

Graphics

Header Cards

An attractive header card is available for Littelfuse Circuit Protection product displays. Measures 36" wide x 8" high or 48" X 8" high.

MATERIAL #	DESCRIPTION
AA979	36" X 8" Display Header for 36" Planogram (PART# 00940477ZXA)
AA980	48" X 8" Display Header for 48" Planogram (PART# 00940478ZXA)





Packaging / Part Numbering

Bulk Carton

The outer corrugated cardboard box that holds several cartons.

Carton

The outer corrugated cardboard box that holds several inner packs, or bulk fuses (no inner packs).



Blister Pack

A retail package containing one or several identical products, such as fuses, or it may contain an assortment of fuses. Blister packs are designed to fit on a peghook. 'Bubble pack' or 'clamshell' packages are blister packs.

Inner Pack

A small chipboard box containing several blister packs or pillboxes.

Pill Box

resealable.

A small plastic box containing

fuses. Pillboxes are snap-shut

©2014 Littelfuse Automotive Aftermarket Circuit Protection

Standard Fuse Packaging

Boxed Merchandise	Pieces/Box	Stnd. Pack	Order
ATO [®] , MINI [®] Fuses	5 to a box	100 (twenty 5 packs)	by piece
Glass Ceramic Fuses	5 to a box	50 (ten 5 packs)	by piece
AGU Fuses	10 to a box	10 (one 10 pack)	by piece
MAXI, PAL, MEGA [®] , MIDI [®]	1 to a pack	10	by piece
Flashers, Circuit Breakers, Fuseholders	1 to a pack	10	by piece
Retail Packaged Merchandise	Fuses/Card	Stnd. Pack	Order
Retail Packaged Merchandise ATO [®] , MINI [®] Fuses, Glass, Ceramic Fuses	Fuses/Card 5 to a card	Stnd. Pack 5 cards/shelf pack	Order by card
-			
ATO [®] , MINI [®] Fuses, Glass, Ceramic Fuses	5 to a card	5 cards/shelf pack	by card
ATO [®] , MINI [®] Fuses, Glass, Ceramic Fuses MAXI, PAL, MEGA [®] , MIDI [®] Fuses	5 to a card 1 to a card	5 cards/shelf pack 5 cards/shelf pack	by card by card

Weights, Cubes & UPC Chart

Visit our Web Site at www. littelfuse.com to view, print or download UPC, package dimensions weights and cubes. Or call customer service at 1-800-323-2480 in the United States or 1-800 LF FUSES (533-8737) in Canada for a hard copy or disk.

Examples of order numbers

Order numbers must have between 9 characters and 15 characters. These are for added description, such as ZXPRO. When you place an order, write or type the characters without a break in the string.

<u>0ATO 010.</u>VP

First set of four "ATO Fuses" Second set of four "10 Amps" "Retail pack of 5"

OMIN 030. ZXPRO

First set of four "MINI Fuses"

Second set of four "30 Amps"

"Professional Pack"

Mandatory characters First set of four:

These identify the product group, like LMIN (Low profile MINI fuse) or 0MAX (MAXI fuses).

Second set of four:

These identify the product subgroup. In fuses, this usually identifies the amperage. The decimal point counts as one character, eg 010. = 10A, 100. = 100A, 01.5 = 1.5A.

9th character:

Inner pack quantity. See list of codes below.

Inner Pack Codes

Quantity Code

I =X	500 = u
5=V	1000 = M
10 = T	1500 = D
20 = s	2500 = E
50 = L	3000 =W
100 = H	4000 = y
200 = F	5000 = N
250 = G	10 000 = K

Optional characters

10th Character

Packaging type. P= Retail pack, B=Blister Pack.

Last set of 5:

May be used to give additional information, like MXGLO for SmartGlow fuses

						-1				_			
ORIGINAL E Q U I P M E N T MANUFACTURER	PAL Series 5		Locking Female Terminal					25A			30A		UK 35A, 50A
ORIC E O U I MANUF	PAL Series 4		9/16" Bent Male Terminal	80A		140A	AUC	50A	100A		40A	120A	AGY SFE 50A 4A,6A, 7.5A, 9A,14A, 20A,30A
	PAL Series 3		Mini Female Terminal			VUC	AUC				40A		AGW 1A, 1.5A, 2A, 2A, 2A, 3A, 2.5A, 3A, 4A, 3A, 2.5A, 30A, 20A, 30A, 25A, 20A, 30A, 25A, 30A, 25A, 30A, 30A, 30A, 30A, 30A, 30A, 30A, 30
L _	PAL Series 2		13/16" Bent Male Terminal		120A	140A	HUC	70A 50A	100A	60A	40A		AGU 1A, 2A, 3A, 4A, 1A, 1 5A, 10A, 15A, 2.5A, 20A, 25A, 30A, 5A, 6 35A, 40A, 50A, 20A, 20A,
SELECTION CHART	PAL Series 1		Straight Male Terminal	80A	120A	VUC	AUC		100A	60A			AGC .5A, 1A, 1.5A, 2A, 1A, 2 2.5A, 3A, 4A, 5A, 5A, 1 6A, 7.5A, 8A, 10A, 20A, 15A, 82, 1 15A, 20A, 25A, 3A, 33A, 30A, 35A, 60A
TION	PAL Series 0		Female Terminal			Vuç	MUC	50A	20A	60A	40A		AGA 1A, 1.5A, 2A,5 2.5A, 3A, 5A, 2. 2.5A, 10A, 6, 115A, 20A, 30A 25A, 30A 30
SELEC	MEGA®					2EAA	225A	804	200A	100A	125A 150A	175A	SFE6 SFE6 AGA, SFE4
FUSE S	MAXI					100A	70A 70A	50A 50A		20A 20A			AGX AGX AGW, SFE7.5, SFE9
q		Low	JUASE			VUC	MUC	50A	20A	60A	40 A	25A	
USG [®] ers Delivere	MCASE				15A	A And			A 20A	A 2EA			AGC, SFE20, UK SFE14
ttelf ^{Answ}	WINI®				2A	4 3A 3A	<u> </u>	7.5A 7.5A 7.5A 10A 10A 10A	15A-15A-15A	A 20A 20A			
Littelfuse Expertise Applied Answers Delivered	ATO [®]		831) Hereita Nos H	AI -	2A	3A 3A	5A 5A	7.5A 7.5		20A 20A			AGU AGV, SFE30
	MICR02	MICR03					5 A	7.5A 10A	15A	20A MICRO 2 ONLY 35 A	MICRO 2 ONLY 30A MICRO 2 ONLY		
	түре	ACTUAL SIZE		Black	Gray	Violet	Tan	Brown	Blue	Yellow Cloor	Green	White	SSAJƏ

FUSE HOLDER SELECTION **CHART**



Use with ATO[®] Fuse 1 to 20 amps **Protective Cap** ATO[®] Fuse In-Line Fuseholder with

Part Number: FHAC1

duty applications. **Fuseholder with Protective Cap** ATO[®] Fuse Heavy Duty In-Line for air conditioner or other heavy Use with ATO® 25 and 30 amp fuses

Part Number: FHAC2



Use with ATO[®] Fuse 1 to 20 amps **ATO[®]** Fuse In-Line Fuseholder

Part Number: FHA1

ATO[®] Fuse Heavy Duty In-Line Fuseholder

30 amp fuse. duty applications. FHA30 includes for air conditioner or other heavy Use with ATO® 25 and 30 amp fuses

Part Number: FHA2, FHA30



ATO[®] Fuse In-line Panel Mount Fuseholder

applications. Interlock body design allows with ATO® Fuse 1 to 20 amps. fuseholders to be snapped together. Use Versatile for in-line or snap mount panel

Part Number: AFH1

Use with ATO[®] Fuse 25 and 30 amp fuses. ATO[®] Fuse Heavy Duty In-line Panel Mount Fuseholder

Part Number: AFH2





Part Number: 20-1010 (ATO®), 20-1020 (MINI®)

Part Number: MAH1



Part Number: FHM1 Use with MINI® Fuse 2 to 20 amps Protective Cap MINI® Fuse In-line Fuseholder with

amp tuses. Use with MINI® Fuse 25 and 30 Fuseholder with Protective Cap MINI[®] Fuse Heavy Duty In-Line

Part Number: FHM2



amps. Use with MAXITM Fuse up to 60 with Protective Cap MAXITM Fuse In-line Fuseholder



up to 20 amps when proper spring **Universal Glass Bayonet Knob** AGA, AGC, AGW and AGX Fuses Use with Glass SFE 71/2, 9, 14, 20, is installed. In-line Fuseholder

Part Number: FHP1

Fuses up to 20 amps. Use with Glass SFE 4, 6, 71/2, 9, **Universal Glass Twist-Lock** 14, 20, AGA, AGC, AGW and AGX In-line Fuseholder

Part Number: FNY1

Glass Fuse Heavy Duty 30 Amp In-line Fuseholder

fuse for GM air conditioner, heater fuseholder includes AGC 30 amp Spring loaded heavy duty glass

applications. FNY 20 includes 20A AGC Fuse blower motors or other heavy duty

Part Number: FNY30, FNY20

Additional Fuse Holders are available.

Expertise Applied | Answers Delivered Littelfuse

Reference



Cross Reference Guide

Competition	Littelfuse	Competition	Littelfuse	Competition	Littelfuse
15600-06-20	350417	BP/FLF(Amp)	PAL0(Amp)BP	KB-7	094419
15600-06-20	350418	FLM(Amp)	PAL1(Amp)	KE-5	094134
BP/15600-06-20	350417BP	BP/FLM(Amp)	PAL1(Amp)BP	KG-5	094133
BP/15600-06-20	340418BP	FLB(Amp)	PAL2(Amp)	KG-7	094368
BP/A-5	094294	BP/FLB(Amp)	PAL2(Amp)BP	KJ-5	094135
ACB 20	ACB20	FLS(Amp)	PAL3(Amp)	KJ-7	094369
BP/ACB 20	ACB20BP	BP/FLS(Amp)	PAL3(Amp)BP	KJA-6	094301
AGA(Amp)	AGA(Amp)	FLD(Amp)	PAL4(Amp)	KJA-7	094370
BP/AGA(Amp)	AGA(Amp)BP	BP/FLD(Amp)	PAL4(Amp)BP	КМ-8	094362
AGC(Amp)	AGC(Amp)	FLN(Amp)	PAL5(Amp)	KM-9	094363
BP/AGC(Amp)	AGC(Amp)BP	BP/FLN(Amp)	PAL5(Amp)BP	MAX(Amp)	MAX(Amp)
AGU(Amp)	AGU(Amp)	FMX(Amp)	JCAS(Amp)	BP/MAX(Amp)	MAX(Amp)BP
AGW(Amp)	AGW(Amp)	BP/FMX(Amp)	JCAS(Amp)BP	MDL(Amp)	313(Amp)
BP/AGW(Amp)	AGW(Amp)BP	BP/FP-A3	097023BP	MKA-5	094366
AGX(Amp)	AGX(Amp)	BP/FT-2	097019BP	MKA-6	094366
BP/AGX(Amp)	AGX(Amp)BP	BP/FT-3	097019BP	MKG-6	094365
AGY 50	AGY 50	GBC(Amp)	GBC(Amp)	MKG-7	094365
AK-6	094202	BP/GBC(Amp)	GBC(Amp)BP	NO. 18	094292
ANL (BY AMPERE)	CNL (BY AMPERE)	BP/HHA	FHA200BP	NO. 26	094263
ANN (BY AMPERE)	CNN (BY AMPERE)	HHC	FHA1	NO. 42	094400
AT-7	094370	HHD	FHA2	NO. 45	094375
ATC(Amp)	ATO(Amp)	HHD-12	094303	NO. 70	094374
BP/ATC(Amp)	ATO(Amp)BP	HHD-30	FHA30	NO. 95BK	094422
VP/ATC(Amp)	ATO(Amp)PRO	HHF	FHAC1	NO. 100BK	094409
ATM(Amp)	MIN(Amp)	HHG	FHAC2	NO. 150(EMPTY)	MRS300E
BP/ATM(Amp)	MIN(Amp)BP	ННК	FNY1	NO. 160BK	094410
VP/ATM(Amp)	MIN(Amp)PRO	ННЦ	FHM1	NO. 200(EMPTY)	MRS300E
CB1911-(Amp)	MCB(Amp)	ннм	FHM2	NO. 201	097396
CB1921-(Amp)	MXB(Amp)	HHN	FNY30	NO. 204(EMPTY)	MRS300E
CB212-(Amp)	MIB(Amp)	ннх	MAH1	NO. 245	094360
CB2221-(Amp)	MNB(Amp)	HKP-CC	3453LF2A	NO. 245(EMPTY)	MRS300E
CB-5	094189	НКР-НН	3453LF8A	NO. 500(EMPTY)	MRS300E
CBC(Amp)	8120(Amp)ST	НМК	FNY30	NO. 536	FLR536/552
CBC(Amp)B	8130(Amp)ST	BP/HHC	FHA1BP	BP/536	FLR536/552BP
BP/CBC-(Amp)B	8130(Amp)BP	BP/HHD	FHA2BP	NO. 552	FLR536/552
CBF(Amp)	CBF(Amp)	BP/HHD 30	FHA30BP	BP/552	FLR536/552BP
BP/CBF(Amp)	CBF(Amp)BP	BP/HHF	FHAC1BP	NO. 550	FLR550
CCB 25	CCB25	BP/HHG	FHAC2BP	BP/550	FLR550BP
BP/CCB 25	CCB25BP	BP/HHH	FHM200BP	NO. 569	FLR569
CCB 30	ACB30	BP/HHK	FNY1BP	BP/569	FLR569BP
BP/CCB 30	ACB30BP	BP/HHL	FHM1BP	S-8202-(Amp)	035408(Amp)ZXGY
EF-5	094412	BP/HHM	FHM2BP	BP/S-8202-2	OMN2BP
EK-7	094367	BP/HHN	FNY30BP	BP/S-8202-4	OMN4BP
FCB 20	FCB20	BP/HKP-CC	3453LF2C	S-8301-(# of poles)	3460(# of poles)
BP/FCB 20	FCB20BP	BP/HKP-HH	3453LF8C	UCB(Amp)	UCB(Amp)
FP-A3	097023	BP/HL	094413	BP/UCB(Amp)	UCB(Amp)BP
FT-2	097019	BP/HMK	FNY30BP	SFE(Amp)	SFE(Amp)
FT-3	097019	HRK	FHP1	BPSFE(Amp)	SFE(Amp)BP
UK-6	094154	HTB-22M	3453LF2A		
FLF(Amp)	PAL0(Amp)	HTB-261	3453LF8A		

NOTES



Expertise Applied Answers Delivered

Littelfuse, Inc. 8755 West Higgins Road Suite 500 Chicago, IL, 60631 USA 773-628-1000