

# Platform Manager

# Transforms Board Management Design

Platform Manager™ devices feature programmable analog, with a CPLD and FPGA blocks all in one package to integrate power and digital board management functions. The Platform Manager provides a flexible solution that can be used across a wide variety of systems as a standard instead of unique combinations of ICs for each design.

By integrating power and digital support functions, Platform Manager devices provide a lower-cost solution than traditional approaches. They also improve system reliability and provide a high degree of design flexibility, minimizing the risk of circuit board re-spins.

Power management functions include monitoring, MOSFET OR'ing, hot-swap control, power feed, supply sequencing, voltage scaling, VID control, trimming and margining functions. Digital board management functions include reset distribution, power-on configuration, I<sup>2</sup>C/SPI interface, fault logging, and glue logic.

INCREASES RELIABILITY	<ul> <li>12 differential input voltage monitors</li> <li>Fast and accurate response (&lt;65 µs; 0.7% max error)</li> <li>Closely integrated power and digital management functions</li> <li>Eliminates discrete components</li> </ul>
LOWERS COST	<ul> <li>Reduce BOM cost up to 50% versus multiple ICs</li> <li>Reduced number of BOM items</li> <li>Reduced board area saves additional cost</li> </ul>
REDUCES RISK	<ul> <li>Simulation reduces design errors before board layout</li> <li>Re-programmability minimizes risk of board re-spins</li> <li>Significantly reduces time-to-market</li> </ul>
COMPLEX PLATFORM MANAGEMENT	<ul> <li>Expandable up to 36 power supplies</li> <li>Up/down close loop sequencing</li> <li>Non-volatile logging of any power fault</li> </ul>



### Key Features and Benefits

- Precision Voltage Monitoring Increases Reliability
  - · 12 analog monitor inputs
  - · Differential input sensing
  - · Over/under voltage detection
  - Window comparison options
  - 10-bit voltage measurement ADC

### ■ High-Voltage FET Drivers Enable Integration

- · 4 N-channel MOSFET drivers
- Digitally controlled power supply ramp control
- · Programmable current and voltage gate drive
- · Open drain output support

#### ■ Margining and Trimming Improves Supply Headroom

- Up to eight power supplies
- · Dynamic voltage control
- · Digital closed-loop mode of operation
- Voltage scaling and VID control

### Programmable Timers Increase Control Flexibility

- · Four independent timers
- 32 µs to 2 seconds
- · Internal clock

### PLD Resources Integrate Power & Digital Functions

- 48-macrocell CPLD
- 640-LUT FPGA
- · Up to 6.1 Kbits distributed RAM
- Up to 107 digital I/Os
- LVCMOS 3.3/2.5/1.8/1.5/1.2
- LVTTL
- · Open-drain outputs

### System Level Support

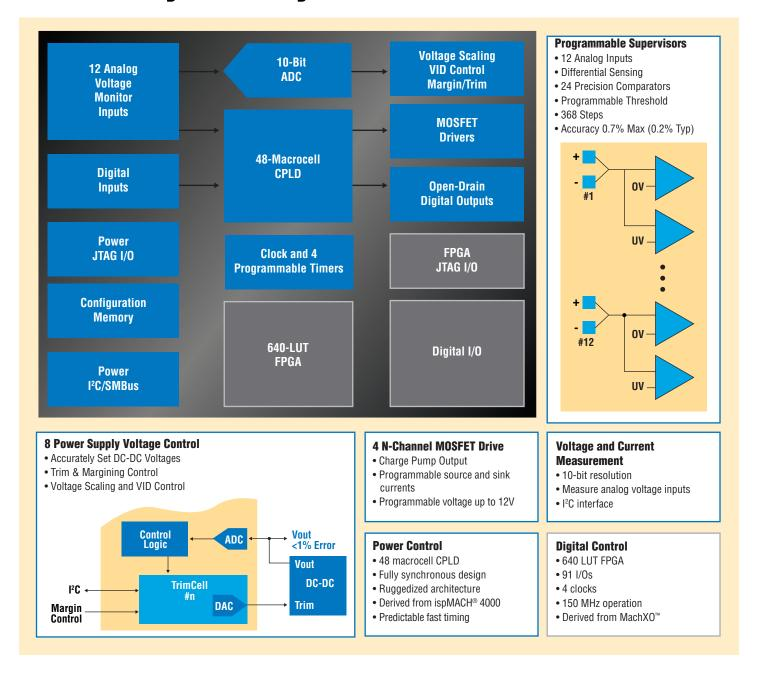
- Single 3.3V supply operation
- · Industrial temperature range

### ■ In-System Re-programmability Reduces Risk

- · On-chip configuration memory
- JTAG programming interface
- **■** Fail-safe Sequencing

# Architecture

## Platform Manager Block Diagram



### **POWER MANAGEMENT**

- Hot-Swap Controller
- Power Supply OR'ing
- Voltage & Current Monitoring
- Sequence Control
- Reset Generation
- Voltage Scaling / VID Control
- Trimming & Margining

# LATTICE Platform Manager

### DIGITAL MANAGEMENT

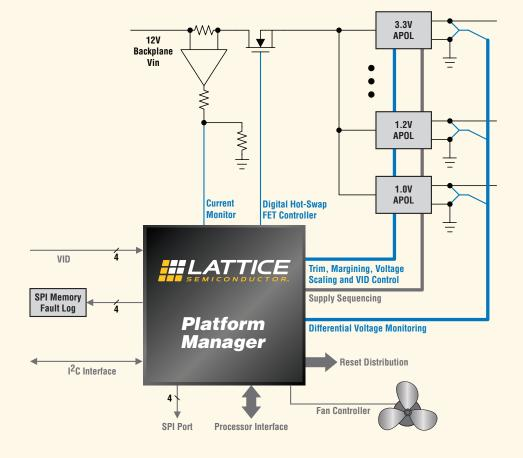
- Power-on Configuration
- Reset Distribution
- Fault Logging
- System Interface

## **DIGIT** ■ Pow

# **Applications**

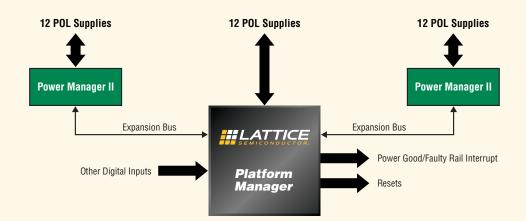
### **Platform Manager Functions**

- Detect Faults Across 12 Supplies
- Margin and Trim up to 8 Supplies
- Capture and Log Faults to Non-Volatile Memory
- 4 Hot-Swap Controllers
- Flexible Reset Distribution
- Configuration of Payload ICs at Power-on
- Voltage Scaling / VID Control
- Fan Control



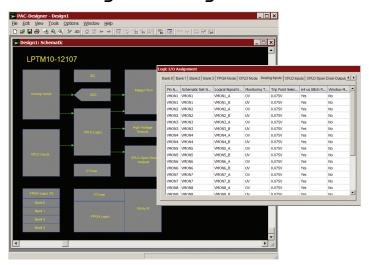
### Centralized Monitoring and Sequencing of up to 36 POL Power Supplies

- Distributed Power and Rail Sense
- Monitors Either Digital or Analog Point of Load Power Supplies
- Forward and Reverse Sequencing All Power Supplies
- Capture Any Fault in Non-Volatile Memory
- Field Upgradable with Fail-safe Sequence Backup
- Flexible Power Good/Fault Rail Interrupt
- Reset Distribution
- Monitor Digital Signals
- Implements Platform Management Algorithm in Verilog HDL or VHDL





## PAC-Designer® Design Software



For ease of design, PAC-Designer software is provided as the primary design entry tool for Platform Manager devices. For more detailed control over complex digital design, Lattice Diamond® design software may also be used. PAC-Designer software can be downloaded from the Lattice website at www.latticesemi.com/pacdesigner.

Lattice provides designs and IP cores that speed implementation of functions commonly implemented in Platform Manager devices, such as fault logging into non-volatile memory, closed loop margining and interface to I<sup>2</sup>C or SPI bus masters.

Detailed information about the reference designs and IP cores may be downloaded from the Lattice website at www.latticesemi.com/ip.

## Platform Manager Development Kit

The Platform Manager Development Kit contains an evaluation board complete with evaluation code and documentation. The evaluation board allows users to see known good hardware in five minutes and to recompile the provided source code to get to a known good starting point in only 30 minutes.

The evaluation board includes support circuits such as LEDs, an LCD display, DIP switches, and analog slider switches to aid in testing Platform Manager's input/output capabilities. Also included is reserved space specifically for user circuit prototyping.

The kit is available from authorized Lattice distributors or the Lattice online store at www.latticesemi.com/ptmdevkit.



### **Platform Manager Selection Guide**

Features	LPTM10-1247	LPTM10-12107
Analog Inputs - Single Ended	5	0
Analog Inputs - Differential	7	12
Total Analog Inputs	12	12
Dedicated Open Drain Digital Outputs	12	12
Dedicated Digital Inputs	4	4
FPGA Digital I/O	31	91
Total Digital I/O	47	107
Margin, Trim, Voltage Scaling & VID Output	6	8
N-Channel MOSFET Drivers	4	4
CPLD Macrocells	48	48
FPGA - LUTs	640	640
Package	128-Pin TQFP	208-Ball ftBGA

### **Applications Support**

1-800-LATTICE (528-8423) 503-268-8001

techsupport@latticesemi.com











Copyright © 2012 Lattice Semiconductor Corporation. Lattice Semiconductor, L (stylized) Lattice Semiconductor Corp., and Lattice (design), Lattice Diamond, MachXO, ispMACH, PAC-Designer and Platform Manager are either registered trademarks or trademarks of Lattice Semiconductor Corporation in the United States and/or other countries. Other product names used in this publication are for identification purposes only and may be trademarks of their respective companies.